DOOR AND FINISH COLLECTION

colors, styles & accents






CONTENTS

CABINET COLORS

Black
Blue
Brown
Best selling Brown
Custom Colors4–5
Gray41–49
Best selling Gray47
Green
Red52–57
White and Off White6–21
Best selling White and Off White 8
Yellow40
SPECIALTY COLORS
Amaretto39
Antiquity
Bordeaux
Chateaux
Homestead
Licorice
Linen
Oatmeal
Villa
ARTISAN EFFECTS
Cottage Distressing68–69
Illustrations
Light Chain Distressing
Old World Distressing
Spattering
0
DOOR STYLES
Arts & Crafts
Contemporary
Cottage/Shabby Chic
Inset Door Styles
Mission
Ornate
Shaker
Slab
Traditional
Transitional
Overlay Door Styles
LEARN MORE
Colors & Distressing
Overlay and Inset Cabinet Differences 110 Specialty Color Palette
Stain Palette
Style Options
Mullions
Glass
Tinted Varnish Palette
Warranty
Wood Types

ABOVE This kitchen was created with the Waterway door style in Cherry finished in Hazelnut and the Waterway door style in Cherry finished in Driftwood with Chocolate glaze. Optional five-piece drawer headers were used.







Exactly what you want

We can create cabinetry that matches any paint swatch. Bring the swatch to your Fieldstone Cabinetry dealer—that's all it takes to start your custom Tinted Varnish project.

If your heart's desire is a color you spied in a magazine or in a fabric, or you have furniture you want to match or complement, talk to your Fieldstone Cabinetry dealer about preparing a sample of wood that will guide us in creating a stain for your cabinetry.

A custom stain takes more legwork (from both you and us) than a custom paint, but we'll put our heart into it. With good direction from you and our experience creating custom stains, the legwork will result in a beautiful finish you'll be proud to have in your home.

Talk to your Fieldstone Cabinetry dealer about the additional costs and delivery times for a custom color.







CLASSIC WHITE & OFF WHITE



Best Selling White & Off White colors



WHITE

Shown here on the Vienna door style in Maple. White is a Tinted Varnish finish.



DOVE

Shown here on the Hanover door style in Maple. Dove is a Tinted Varnish finish.



MARSHMALLOW CREAM

Shown here on the Rally door style in Maple. Marshmallow Cream is a Tinted Varnish finish.



REPOSE GREY

Shown here on the Hanover door style in Maple. Repose Grey is a Tinted Varnish finish.

Favorite White & Off White colors



DOVE WITH BRONZE GLAZE

Shown here on the Hanover door style in Oak.

Dove with Bronze glaze is a Tinted Varnish with Glaze finish



DOVE WITH LATTÉ GLAZE

Shown here on the Hanover door style in Maple.

Dove with Latté glaze is a Tinted Varnish with Glaze



The Newest White & Off White colors



PORTABELLA WITH CHOCOLATE GLAZE

Shown here on the Hanover door style in Maple.
Portabella with Chocolate glaze is a Tinted Varnish with Glaze finish.



PORTABELLA WITH EBONY GLAZE

Shown here on the Hanover door style in Maple. Portabella with Ebony glaze is a Tinted Varnish with Glaze finish



PORTABELLA WITH NICKEL GLAZE

Shown here on the Hanover door style in Maple. Portabella with Ebony glaze is a Tinted Varnish with Glaze finish



Shown here on Maple.



PORTABELLA

Shown here on Oak.



PORTABELLA WITH CHOCOLATE GLAZE

Shown here on Maple.



PORTABELLA WITH CHOCOLATE GLAZE

Shown here on Oak.



PORTABELLA WITH EBONY GLAZE

Shown here on Maple.



PORTABELLA WITH EBONY GLAZE

Shown here on Oak.



PORTABELLA WITH NICKEL GLAZE

Shown here on Maple.



PORTABELLA WITH NICKEL GLAZE

Shown here on Oak.



Favorite White & Off White colors



MACADAMIA WITH BRONZE GLAZE

Shown here on the Monte Carlo door style in Maple. Macadamia with Bronze glaze is a Tinted Varnish with Glaze finish.



MACADAMIA WITH LATTÉ GLAZE

Shown here on the Manchester door style in Maple. Macadamia with Latté glaze is a Tinted Varnish with Glaze finish.



MACADAMIA WITH CHOCOLATE GLAZE

Shown here on the Arcata door style in Maple. Macadamia with Chocolate glaze is a Tinted Varnish with Glaze finish.



MACADAMIA WITH LATTÉ GLAZE

Shown here on the Hudson door style in Oak. Macadamia with Latté glaze is a Tinted Varnish with Glaze finish.



MACADAMIA WITH CHOCOLATE GLAZE

Shown here on the Tremont door style in Oak. Macadamia with Chocolate glaze is a Tinted Varnish with Glaze finish.



MACADAMIA WITH NICKEL GLAZE

Shown here on the Reading door style in Maple. Macadamia with Nickel glaze is a Tinted Varnish with Glaze finish.



CLASSIC WHITE & OFF WHITE



MARSHMALLOW CREAM

Shown here on the Stanton door style in Oak. Marshmallow Cream is a Tinted Varnish finish.



MARSHMALLOW CREAM WITH LATTÉ GLAZE

Shown here on the Romance door style in Oak. Marshmallow Cream with Latté glaze is a Tinted Varnish with Glaze finish.



MARSHMALLOW CREAM WITH BRONZE GLAZE

Shown here on the Cologne door style in Maple. Marshmallow Cream with Bronze glaze is a Tinted Varnish with Glaze finish.



MARSHMALLOW CREAM WITH LATTÉ GLAZE

Shown here on the Hartford door style in Maple. Marshmallow Cream with Latté glaze is a Tinted Varnish with Glaze finish.



MARSHMALLOW CREAM WITH CHOCOLATE GLAZE

Shown here on the Portland door style in Maple. Marshmallow Cream with Chocolate glaze is a Tinted Varnish with Glaze finish.



MARSHMALLOW CREAM WITH NICKEL GLAZE

Shown here on the Manteca door style in Maple. Marshmallow Cream with Nickel glaze is a Tinted Varnish with Glaze finish.



MARSHMALLOW CREAM WITH BRONZE GLAZE

Shown here on Oak.



MARSHMALLOW CREAM WITH CHOCOLATE GLAZE

Shown here on Oak.



MARSHMALLOW CREAM WITH NICKEL GLAZE

Shown here on Oak.

Favorite White & Off White colors



WHITE WITH BRONZE GLAZE

Shown here on the Sunnydale door style in Oak. White with Bronze glaze is a Tinted Varnish with Glaze finish.



WHITE WITH CHOCOLATE GLAZE

Shown here on the Hollister door style in Oak. White with Chocolate glaze is a Tinted Varnish with Glaze finish.



WHITE WITH CHOCOLATE GLAZE

Shown here on the Vienna door style in Maple. White with Chocolate glaze is a Tinted Varnish with Glaze finish.



WHITE WITH NICKEL GLAZE

Shown here on the Audubon door style in Oak. White with Nickel glaze is a Tinted Varnish with Glaze finish.



WHITE WITH LATTÉ GLAZE

Shown here on the Sheyenne door style in Maple. White with Latté glaze is a Tinted Varnish with Glaze finish.



WHITE WITH NICKEL GLAZE

Shown here on the Sycamore door style in Maple. White with Nickel glaze is a Tinted Varnish with Glaze finish.



WHITE & OFF WHITE



IVORY CREAM

Shown here on the Pierson door style in Maple. Ivory Cream is a Tinted Varnish finish.



IVORY CREAM WITH LATTÉ GLAZE

Shown here on the Gulfport door style in Maple. Ivory Cream with Latté glaze is a Tinted Varnish with Glaze finish.



IVORY CREAM

Shown here on the Tempe door style in Oak. Ivory Cream is a Tinted Varnish finish.



IVORY CREAM WITH BRONZE GLAZE

Shown here on the Ridgeway door style in Maple. Ivory Cream with Bronze glaze is a Tinted Varnish with Glaze finish.



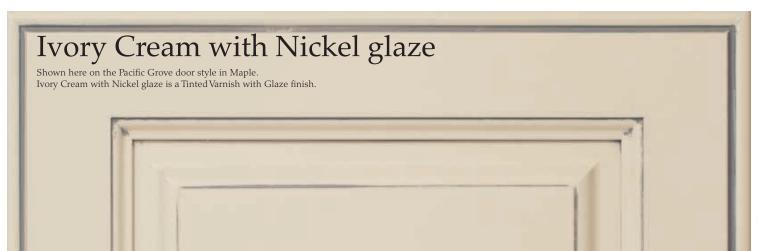
IVORY CREAM WITH CHOCOLATE GLAZE

Shown here on the Augustine door style in Maple. Ivory Cream with Chocolate glaze is a Tinted Varnish with Glaze finish.



IVORY CREAM WITH CHOCOLATE GLAZE

Shown here on the Stratford door style in Oak. Ivory Cream with Chocolate glaze is a Tinted Varnish with Glaze finish.



Best selling White & Off White colors



REPOSE GREY

Shown here on the Hanover door style in Maple. Repose Grey is a Tinted Varnish finish.




REPOSE GREY

Shown here on the Hanover door style in Oak. Repose Grey is a Tinted Varnish finish.




REPOSE GREY WITH CHOCOLATE GLAZE

Shown here on the Hanover door style in Maple. Repose Grey with Chocolate glaze is a Tinted Varnish with Glaze finish.




REPOSE GREY WITH CHOCOLATE GLAZE

Shown here on the Hanover door style in Oak. Repose Grey with Chocolate glaze is a Tinted Varnish with Glaze finish.



REPOSE GREY WITH EBONY GLAZE

Shown here on the Hanover door style in Maple. Repose Grey with Ebony glaze is a Tinted Varnish with Glaze finish.



REPOSE GREY WITH EBONY GLAZE

Shown here on the Hanover door style in Oak. Repose Grey with Ebony glaze is a Tinted Varnish with Glaze finish.




CLASSIC WHITE & OFF WHITE




DOVE WITH BRONZE GLAZE

Shown here on the Hanover door style in Maple. Dove with Bronze glaze is a Tinted Varnish with Glaze finish.



DOVE WITH LATTÉ GLAZE

Shown here on the Hanover door style in Maple. Dove with Latté glaze is a Tinted Varnish with Glaze finish.




DOVE WITH CHOCOLATE GLAZE

Shown here on the Hanover door style in Maple. Dove with Chocolate glaze is a Tinted Varnish with Glaze finish.



DOVE WITH CHOCOLATE GLAZE

Shown here on the Hanover door style in Oak. Dove with Chocolate glaze is a Tinted Varnish with Glaze finish.



DOVE WITH NICKEL GLAZE

Shown here on the Hanover door style in Maple. Dove with Nickel glaze is a Tinted Varnish with Glaze finish.



DOVE WITH NICKEL GLAZE

Shown here on the Hanover door style in Oak. Dove with Nickel glaze is a Tinted Varnish with Glaze finish.






White & Off White colors from the **Custom Collection** include:



CUSTOM ARCTIC WHITEShown here on the Glen Cove door


style in Maple. Arctic White is a Custom Tinted Varnish finish.



CUSTOM WHITE CLOUD

Shown here on the Farmington door style in Maple.
White Cloud is a Custom Tinted

Varnish finish.



A specialty color for Maple cabinetry

The Villa finish results in a look that suggests brush strokes along the face of the doors and drawers, and any other finished part of the cabinetry. The color and brush stroke technique will vary from door to door and will blend throughout the cabinetry. Available on Maple door styles.



VILLA MARSHMALLOW

Shown here on the Shelburne door style in Maple.

Villa Marshmallow is a Tinted Varnish-based Specialty Color.



VILLA MUSHROOM

Shown here on the Hanover door style in Maple.

Villa Mushroom is a Tinted Varnish-based Specialty Color.



VILLA PEARL

Shown here on the Sycamore door style in Maple.

Villa Pearl is a Tinted Varnish-based Specialty Color.





LINEN IVORY

Shown here on the Gulfport door style in Maple.

Linen Ivory is a Tinted Varnish-based Specialty Color.



LINEN MUSHROOM

based Specialty Color.

Shown here on the Monte Carlo door style in Maple. Linen Mushroom is a Tinted Varnish-



LINEN WHITE

Shown here on the Augustine door style in Maple.

Linen White is a Tinted Varnish-based Specialty Color.



Speckling

To speckle the Linen finish, a subtle stain is randomly applied to the surface of the Linen finish. These spots will be the size of a pencil eraser diameter or smaller. Speckling complements the Latté glaze.

Favorite White & Off White colors



MUSHROOM WITH BRONZE GLAZE Shown here on the Heritage door style in Oak. Mushroom with Bronze glaze is a Tinted Varnish with Glaze finish.



MUSHROOM WITH LATTÉ GLAZE
Shown here on the Hampton door style in Maple.
Mushroom with Latté glaze is a Tinted Varnish with Glaze finish.



MUSHROOM WITH NICKEL GLAZE Shown here on the Versailles door style in Maple. Mushroom with Nickel glaze is a Tinted Varnish with Glaze finish.



CLASSIC WHITE & OFF WHITE



MUSHROOM WITH BRONZE GLAZE

Shown here on the Ridgeway door style in Maple with an optional Decorator edge.

Mushroom with Bronze glaze is a Tinted Varnish with Glaze finish.



MUSHROOM WITH CHOCOLATE GLAZE

Shown here on the Berkeley door style in Oak. Mushroom with Chocolate glaze is a Tinted Varnish with Glaze finish.



MUSHROOM WITH CHOCOLATE GLAZE

Shown here on the Bainbridge door style in Maple. Mushroom with Chocolate glaze is a Tinted Varnish with Glaze finish



MUSHROOM WITH NICKEL GLAZE

Shown here on the Raleigh door style in Maple. Mushroom with Nickel glaze is a Tinted Varnish with Glaze finish.



A specialty color for Maple cabinetry

Oatmeal is a Stain with Glaze-based Specialty

Color with rounded corners,

worn edges and light chain distressing.

Available on Maple door styles.

Shown here on the Arcata door style in Maple.



Favorite White & Off White colors





PEARL WITH NICKEL GLAZE

Shown here on the Avonsdale door style in Maple. Pearl with Nickel glaze is a Tinted Varnish with Glaze finish.



PEARL WITH BRONZE GLAZE

Shown here on the Bellmonte door style in Maple. Pearl with Bronze glaze is a Tinted Varnish with Glaze finish.



PEARL WITH LATTÉ GLAZE

Shown here on the Lamesa door style in Maple. Pearl with Latté glaze is a Tinted Varnish with Glaze finish.



PEARL WITH CHOCOLATE GLAZE

Shown here on the Parkside door style in Maple. Pearl with Chocolate glaze is a Tinted Varnish with Glaze finish.



Shown here on Oak.



Shown here on Oak.



PEARL WITH CHOCOLATE GLAZE Shown here on Oak.

CLASSIC WHITE & OFF WHITE



STONE WITH EBONY GLAZE

Shown here on the Breton door style in Maple. Stone with Ebony glaze is a Tinted Varnish with Glaze finish.



STONE WITH CHOCOLATE GLAZE

Shown here on the Hanover door style in Oak. Stone with Chocolate glaze is a Tinted Varnish with Glaze finish.



STONE WITH CHOCOLATE GLAZE

Shown here on the Bainbridge door style in Maple. Stone with Chocolate glaze is a Tinted Varnish with Glaze finish.



STONE

Shown here on the Hanover door style in Oak. Stone is a Tinted Varnish finish.



STONE WITH EBONY GLAZE

Shown here on the Hanover door style in Oak. Stone with Ebony glaze is a Tinted Varnish with Glaze finish.



STONE WITH NICKEL GLAZE

Shown here on the Hanover door style in Maple. Stone with Nickel glaze is a Tinted Varnish with Glaze finish.



The *newest* Brown colors



HANDSOME BROWN





HAZELNUT Shown here on Alder.

HAZELNUT WITH EBONY GLAZE Shown here

on Alder.

HAZELNUT Shown here

on Lyptus.

HAZELNUT WITH EBONY GLAZE

Shown here on Lyptus.

HAZELNUT WITH EBONY GLAZE

Shown here on Oak.

HAZELNUT Shown here on Cherry.

The *newest* Brown colors



TARRAGON

Shown here on the Hanover door style in Alder. Tarragon is a Stain finish.



TARRAGON

Shown here on the Hanover door style in Cherry. Tarragon is a Stain finish.



TARRAGON WITH EBONY GLAZE

Shown here on the Hanover door style in Alder. Tarragon with Ebony glaze is a Stain with Glaze finish.



TARRAGON WITH CHOCOLATE GLAZE

Shown here on the Hanover door style in Alder. Tarragon with Chocolate glaze is a Stain with Glaze finish.



TARRAGON WITH CHOCOLATE GLAZE

Shown here on the Hanover door style in Cherry. Tarragon with Chocolate glaze is a Stain with Glaze finish.



TARRAGON WITH EBONY GLAZE

Shown here on the Hanover door style in Oak. Tarragon with Ebony glaze is a Stain with Glaze finish.





TARRAGON

Shown here on the Hanover door style in Oak. Tarragon is a Stain finish.



TARRAGON WITH CHOCOLATE GLAZE

Shown here on the Hanover door style in Oak. Tarragon with Chocolate glaze is a Stain with Glaze finish.

Antiquity Oregano

A specialty color for Alder and Rustic Alder
To create Antiquity, our artisans apply the Ebony
glaze by hand and brush it. The resulting look
echoes a time-worn patina. Antiquity is available
on on all Alder and Rustic Alder door styles.



Best selling Brown colors



TOFFEEShown here on the Bainbridge door style in Cherry. Toffee is a Stain finish.



CAPPUCCINOShown here on the Farmington door style in Maple. Cappuccino is a Stain finish.



CAPPUCCINOShown here on the Monterey door style in Maple. Cappuccino is a Stain finish.



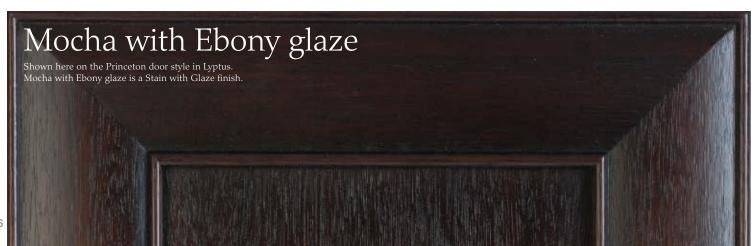
TOFFEE WITH EBONY GLAZEShown here on the Berkeley door style in Rustic Alder.
Toffee with Ebony glaze is a Stain with Glaze finish.



CAPPUCCINO WITH CHOCOLATE GLAZEShown here on the Reading door style in Maple.
Cappuccino with Chocolate glaze is a Stain with Glaze finish



CAPPUCCINO WITH CHOCOLATE GLAZEShown here on the Belaire door style in Cherry.
Cappuccino with Chocolate glaze is a Stain with Glaze finish.



HANDSOME BROWN



TOFFEEShown here on the Rally door style in Alder. Toffee is a Stain finish.



TOFFEEShown here on the Othello door style in Oak. Toffee is a Stain finish.



TOFFEEShown here on the Coral Hills door style in Hickory. Toffee is a Stain finish.



TOFFEE WITH CHOCOLATE GLAZEShown here on the Hudson door style in Hickory.
Toffee with Chocolate glaze is a Stain with Glaze finish.



Shown here on the Coral Hills door style in Quarter Sawn Oak.

Sawn Oak.

Toffee with Chocolate glaze is a Stain with Glaze finish.



TOFFEE WITH EBONY GLAZEShown here on the Hartford door style in Lyptus.
Toffee with Ebony glaze is a Stain with Glaze finish.





Our entire selection of Brown cabinet colors can be viewed on www.fieldstonecabinetry.com.

Favorite Brown colors



BUTTERSCOTCHShown here on the Riverdale door style in Maple.
Butterscotch is a Stain finish.



BUTTERSCOTCH WITH LATTÉ GLAZEShown here on the Woodfield door style in Maple.
Butterscotch with Latté glaze is a Stain with
Glaze finish.



BUTTERSCOTCH WITH CHOCOLATE GLAZE Shown here on the Recina door style in Maple. Butterscotch with Chocolate glaze is a Stain with Glaze finish.



BUTTERSCOTCH WITH NICKEL GLAZE
Shown here on the Hampton door style in Maple.
Butterscotch with Nickel glaze is a Stain with
Glaze finish.





HANDSOME BROWN



BUTTERSCOTCHShown here on the Parkside door style in Alder. Butterscotch is a Stain finish.



BUTTERSCOTCH WITH CHOCOLATE GLAZE Shown here on the Oxford door style in Alder. Butterscotch with Chocolate glaze is a Stain with Glaze finish.



BUTTERSCOTCH WITH EBONY GLAZE
Shown here on the Rockingham door style in Alder.
Butterscotch with Ebony glaze is a Stain with
Glaze finish.



Shown here on the Belaire door style in Cherry. Butterscotch is a Stain finish.



BUTTERSCOTCH WITH CHOCOLATE GLAZEShown here on the Enfield door style in Cherry.
Butterscotch with Chocolate glaze is a Stain with Glaze finish.



BUTTERSCOTCH WITH EBONY GLAZEShown here on the Aledo door style in Cherry.
Butterscotch with Ebony glaze is a Stain with Glaze finish.



Favorite Brown colors



NUTMEGShown here on the Versailles door style in Cherry.
Nutmeg is a Stain finish.



NUTMEG WITH CHOCOLATE GLAZEShown here on the Pearlside door style in Cherry.
Nutmeg with Chocolate glaze is a Stain with Glaze finish.



NUTMEG WITH EBONY GLAZEShown here on the Woodfield door style in Cherry.
Nutmeg with Ebony glaze is a Stain with Glaze finish.



Shown here on the Tremont door style in Alder. Nutmeg is a Stain finish.



NUTMEGShown here on the Westburg door style in Oak.
Nutmeg is a Stain finish.



Shown here on the Farmington door style in Hickory. Nutmeg is a Stain finish.



HANDSOME BROWN



CARAMELShown here on the Rockingham door style in Maple.
Caramel is a Stain finish.



HONEYShown here on the Carmelo door style in Maple. Honey is a Stain finish.



HONEY WITH CHOCOLATE GLAZE
Shown here on the Hartford door style in Maple.
Honey with Chocolate glaze is a Stain with Glaze finish.



CARAMEL WITH CHOCOLATE GLAZEShown here on the Monte Carlo door style in Maple. Caramel with Chocolate glaze is a Stain with Glaze finish.



Shown here on the Jamesburg door style in Oak. Honey is a Stain finish.



Shown here on the Seville door style in Hickory. Honey is a Stain finish.



Favorite Brown colors



CHESTNUTShown here on the Rally door style in Alder.
Chestnut is a Stain finish.



CHESTNUTShown here on the Breton door style in Cherry. Chestnut is a Stain finish.



CHESTNUT
Shown here on the Griffith door style in Maple.
Chestnut is a Stain finish.



CHESTNUT WITH EBONY GLAZEShown here on the Romance door style in Cherry.
Chestnut with Ebony glaze is a Stain with Glaze finish.




CHESTNUT WITH EBONY GLAZE
Shown here on the Pearlside door style in Rustic Alder.
Chestnut with Ebony glaze is a Stain with Glaze finish.



CHESTNUT WITH EBONY GLAZEShown here on the Monte Carlo door style in Lyptus. Chestnut with Ebony glaze is a Stain with Glaze finish.



The *newest* Brown colors





RYE Shown here on Alder.

RYE WITH EBONY GLAZE Shown here on Alder.

RYE WITH EBONY GLAZE Shown here

on Cherry.

RYEShown here on Lyptus.

RYE WITH EBONY GLAZE Shown here on Lyptus.

RYE Shown here on Alder.

Favorite Brown colors



CAPPUCCINO WITH CHOCOLATE GLAZE
Shown here on the Xandra door style in
Quarter Sawn Oak.
Cappuccino with Chocolate glaze is a Stain with
Glaze finish.



CAPPUCCINO WITH CHOCOLATE GLAZEShown here on the Belaire door style in Cherry.
Cappuccino with Chocolate glaze is a Stain with Glaze finish.



CAPPUCCINOShown here on the Sedona door style in Alder.
Cappuccino is a Stain finish.



CAPPUCCINOShown here on the Stratford door style in Lyptus. Cappuccino is a Stain finish.



CAPPUCCINOShown here on the Tacoma door style in Cherry. Cappuccino is a Stain finish.



CAPPUCCINO WITH CHOCOLATE GLAZEShown here on the Ashford door style in Rustic Alder.
Cappuccino with Chocolate glaze is a Stain with Glaze finish.



HARVEST Shown here on Oak.



HARVEST WITH CHOCOLATE GLAZE
Shown here on Cherry.



HARVEST Shown here on Cherry.



CAPPUCCINOShown here on Maple.



CAPPUCCINOShown here on Oak.

HANDSOME BROWN

Specialty Colors are cabinetry finishes that take your room to a whole new level. Artistic effects are added to popular colors to add character and in some cases, a vintage feel.

Chateaux is a specialty color for Cherry and Rustic Cherry cabinetry

CHATEAUX IS CREATED by randomly applying several distressing techniques, softening all edges, padding the edges to create shadowing, and adding speckling to accentuate the distressing. Patina is accomplished with **1. rounded corners 2. worn edges 3. knife cuts 4. worm holes 5. rasping 6. dips** and **7. light chain distressing** that we hand apply to drawers, doors and throughout the cabinetry. A protective topcoat completes the look. The finish is oven cured for durability. Brown Chateaux colors are shown on this page. Chateaux is available on Cherry & Rustic Cherry door styles.

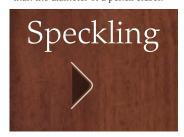
Chateaux



CHATEAUX CAPPUCCINO

Shown here on the Arcata door style in Cherry.

To speckle the Chateaux finish, a subtle stain in dark brown is randomly applied across the surface of the finish. These spots will be no larger than the diameter of a pencil eraser.





CHATEAUX NUTMEGShown here on the Reading door style in Cherry.



CHATEAUX OREGANOShown here on the Charleston door style in Cherry.



CHATEAUX TOFFEEShown here on the Bainbridge door style in Cherry.



SOPHISTICATED BLACK

Best selling Black colors



JAVA
Shown here on the Bayport door style in Rustic Alder.
Love is a Stein finish.



BLACKShown here on the Fullville door style in Maple.
Black is a Tinted Varnish finish.



VILLA BLACK
Shown here on the Shelburne door style in Maple.
Villa Black is a Tinted Varnish-based Specialty color.



Shown here on the Manteca door style in Maple.
Amaretto is a Tinted Varnish-based Specialty color.







CUSTOM ESPRESSOShown here on the Tempe door style in Cherry.
Espresso is a Custom Stain finish.



CUSTOM AMARETTO CHATEAUXShown here on the Milan door style in Maple.
Amaretto Chateaux is a Custom Tinted Varnish-based Specialty color.

Specialty Colors are cabinetry finishes that take your room to a whole new level. Artistic effects are added to popular colors to add character and in some cases, a vintage feel.

Bordeaux

illustrated on pages 70-71.

A specialty color for
Maple cabinetry
Bordeaux is a Black finish with
rounded corners, worn edges and
light chain distressing. Additional
worn areas on center panels and
door frames expose beautiful
burgundy tones. Available on
Maple door styles. Bordeaux can
receive Old World Distressing,



BORDEAUX

Specialty color.

Shown here on the Portland door style in Maple. Bordeaux is a Tinted Varnish-based

Licorice

A specialty color for Maple, Oak and Quarter Sawn Oak cabinetry

LICORICE IS A BLACK FINISH with worn edges, rounded corners and light chain distressing. Nickel glaze is applied to accent the door profiles. Available on Maple, Oak and Quarter Sawn Oak door styles.



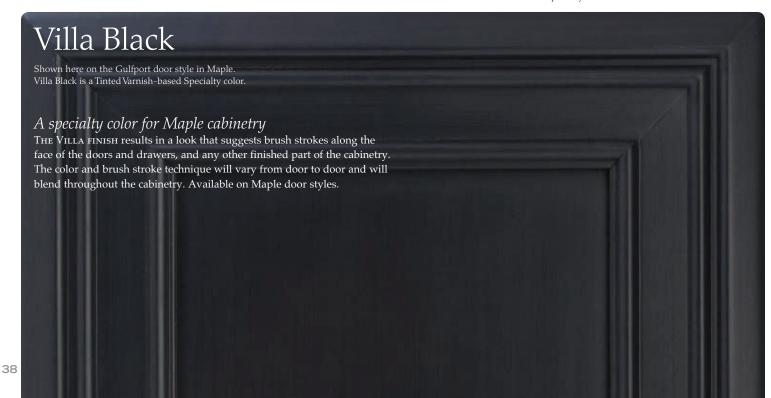
LICORICE


Shown here on the Shelburne door style in Oak with optional Decorator Edge. Licorice is a Tinted Varnish-based Specialty color.



LICORICE

Shown here on the Everly door style in Maple. Licorice is a Tinted Varnish-based Specialty color.





INVITING YELLOW

Best selling Yellow colors




BUTTERCREAM

Shown here on the Westburg door style in Maple. Buttercream is a Tinted Varnish finish.



BUTTERCREAM WITH LATTÉ GLAZE

Shown here on the Stanton door style in Maple. Buttercream with Latté glaze is a Tinted Varnish with Glaze finish.



BUTTERCREAM WITH CHOCOLATE GLAZE

Shown here on the Jamesburg door style in Maple. Buttercream with Chocolate glaze is a Tinted Varnish with Glaze finish.



BUTTERCREAM WITH BRONZE GLAZE

Shown here on the Carmelo door style in Maple. Buttercream with Bronze glaze is a Tinted Varnish with Glaze finish.

Favorite Yellow colors



BUTTERCREAM WITH CHOCOLATE GLAZE

Shown here on the Waterway door style in Oak. Buttercream with Chocolate glaze is a Tinted Varnish with Glaze finish.




BUTTERCREAM WITH NICKEL GLAZE

Shown here on the Charleston door style in Maple. Buttercream with Nickel glaze is a Tinted Varnish with Glaze finish.

How to pair yellow cabinet colors with other cabinet colors



Buttercream with Latté glaze on Maple paired with Oregano with Chocolate glaze on Alder



Buttercream with Chocolate glaze on Maple paired with Amaretto on Maple



Buttercream on Maple paired with Natural on Cherry

The newest Gray colors



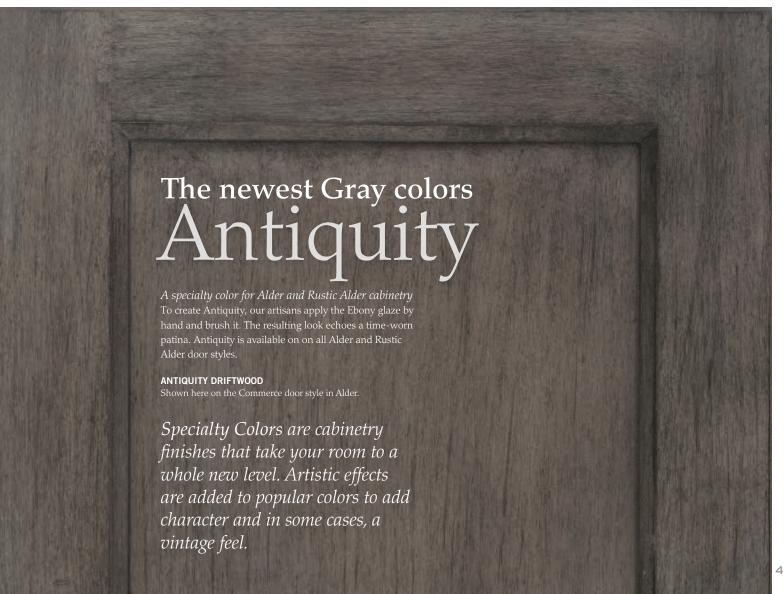
ANTIQUITY FOG Shown here on the Commerce door style in Alder.



ANTIQUITY PEPPERCORN Shown here on the Commerce door style in Alder.



ANTIQUITY SLATE Shown here on the Commerce door style in Alder.



The *newest* Gray colors


Specialty Colors are cabinetry finishes that take your room to a whole new level. Artistic effects are added to popular colors to add character and in some cases, an heirloom feel.

Homestead Fog



A specialty color for Alder and Rustic Alder cabinetry

HOMESTEAD FOG IS A GRAY TINTED VARNISH with several distressing techniques that are applied randomly and heavily. Distressing marks are 1. rounded corners 2. worn edges 3. knife cuts 4. abundant worm holes 5. rasping 6. dips 7. light chain distressing and 8. chiseling. They are applied to drawers, doors and throughout the cabinetry. A protective topcoat completes the look. The finish is oven cured for durability. Homestead Fog is available on Alder and Rustic Alder door styles.





UNEXPECTED GRAY

The newest Gray colors





FROSTShown here on the Hanover door style in Maple. Frost is a Tinted Varnish finish.



FROST
Shown here on the Hanover door style in Oak.
Frost is a Tinted Varnish finish.



Shown here on Oak.

FROST WITH EBONY GLAZE Shown here on Oak.

Favorite Gray colors



SHALE

Shown here on the Bellmonte door style in Maple. Shale is a Tinted Varnish finish.



SHALE WITH EBONY GLAZE

Shown here on the Hartford door style in Maple. Shale with Ebony glaze is a Tinted Varnish with Glaze finish.




SHALE WITH CHOCOLATE GLAZE

Shown here on the Hanover door style in Oak. Shale with Ebony glaze is a Tinted Varnish with Glaze finish.



SHALE

Shown here on the Hanover door style in Oak. Shale is a Tinted Varnish finish.



SHALE WITH EBONY GLAZE

Shown here on the Hanover door style in Oak. Shale with Ebony glaze is a Tinted Varnish with Glaze finish.



SHALE WITH EBONY GLAZE AND OLD WORLD DISTRESSING

Shown here on the Venetian door style in Maple. Shale with Ebony glaze is a Tinted Varnish with Glaze finish. Shown with Old World Distressing.



UNEXPECTED GRAY



SLATEShown here on the Stanton door style in Walnut. Slate is a Stain finish.



SLATE WITH NICKEL GLAZEShown here on the Cologne door style in Maple.
Slate with Nickel glaze is a Stain with Glaze finish.



SLATE WITH EBONY GLAZEShown here on the Augustine door style in Maple.
Slate with Ebony glaze is a Stain with Glaze finish.



SLATE WITH EBONY GLAZEShown here on the Hollister door style in Rustic Alder.
Slate with Ebony glaze is a Stain with Glaze finish.




SLATE WITH CHOCOLATE GLAZEShown here on the Juniper door style in Maple.
Slate with Chocolate glaze is a Stain with Glaze finish.



SLATEShown here on the Hudson door style in Oak. Slate is a Stain finish.



See page four for important information about custom colors. Gray colors from the Custom Collection include:



CUSTOM WHALE GRAY

Shown here on the Buena Vista door style in Maple. Whale Gray is a Custom Tinted Varnish finish.



CUSTOM SHARKEY GRAY

Shown here on the Hudson door style in Maple. Sharkey Gray is a Custom Tinted Varnish finish.

Our entire selection of Gray cabinet colors can be viewed on www.fieldstonecabinetry.com.

Favorite Gray colors



GRAPHITE WITH CHOCOLATE GLAZE

Shown here on the Hanover door style in Maple. Graphite with Chocolate glaze is a Tinted Varnish with Glaze finish.



GRAPHITE WITH CHOCOLATE GLAZE

Shown here on the Milan door style in Oak.
Graphite with Chocolate glaze is a Tinted Varnish with Glaze finish.



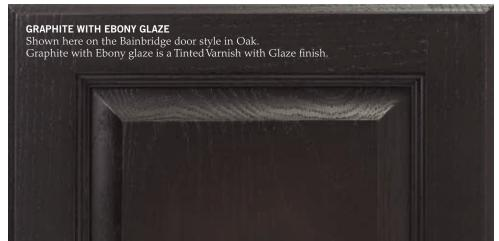
GRAPHITE WITH NICKEL GLAZE

Shown here on the Rally door style in Maple. Graphite with Nickel glaze is a Tinted Varnish with Glaze finish.



GRAPHITE WITH NICKEL GLAZE

Shown here on the Tempe door style in Quarter Sawn Oak.
Graphite with Nickel glaze is a Tinted Varnish with Glaze finish.







SLATE WITH EBONY GLAZE

Shown here on the Gulfport door style in Lyptus. Slate with Ebony glaze is a Stain with Glaze finish.



PEPPERCORN

Shown here on the Bayport door style in Maple. Peppercorn is a Tinted Varnish finish.



FROST

Shown here on the Hanover door style in Maple. Frost is a Tinted Varnish finish.

Favorite Gray colors



PEPPERCORN

Shown here on the Bayport door style in Maple. Peppercorn is a Tinted Varnish finish.



PEPPERCORN WITH EBONY GLAZE

Shown here on the Rally door style in Maple. Peppercorn with Ebony glaze is a Tinted Varnish with Glaze finish.



PEPPERCORN

Shown here on the Aero door style in Oak. Peppercorn is a Tinted Varnish finish.



PEPPERCORN WITH CHOCOLATE GLAZE

Shown here on the Sedona door style in Maple. Peppercorn with Chocolate glaze is a Tinted Varnish with Glaze finish.



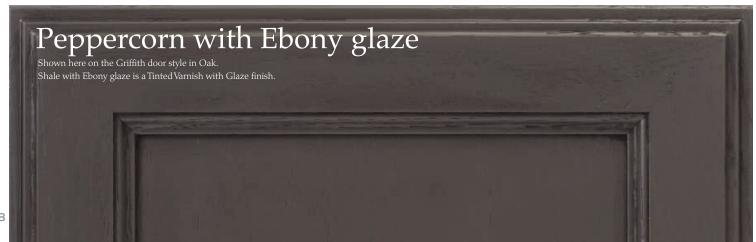
PEPPERCORN WITH NICKEL GLAZE

Shown here on the Riverdale door style in Maple. Peppercorn with Nickel glaze is a Tinted Varnish with Glaze finish.



PEPPERCORN WITH CHOCOLATE GLAZE

Shown here on the Aero door style in Oak. Peppercorn with Chocolate glaze is a Tinted Varnish with Glaze finish.



UNEXPECTED GRAY



DRIFTWOODShown here on the Xandra door style in Oak.



DRIFTWOOD WITH EBONY GLAZEShown here on the Breton door style in Cherry.
Driftwood with Ebony glaze is a Stain with glaze finish.



DRIFTWOOD WITH CHOCOLATE GLAZE Shown here on the Bainbridge door style in Rustic Alder. Driftwood with Chocolate glaze is a Stain with Glaze finish.



DRIFTWOOD WITH NICKEL GLAZE
Shown here on the Princeton door style in Lyptus.
Driftwood with Nickel glaze is a Stain with glaze finish.



DRIFTWOOD Shown here on Alder.

DRIFTWOOD Shown here on Hickory.

DRIFTWOOD Shown here on Lyptus.











Specialty Colors are cabinetry finishes that take your room to a whole new level. Artistic effects are added to popular colors to add character.

Our entire selection of Green cabinet colors can be viewed on www.fieldstonecabinetry.com.

Best selling Green colors



MOSS GREEN

Shown here on the Juniper door style in Maple. Moss Green is a Tinted Varnish finish.



MOSS GREEN WITH CHOCOLATE GLAZE

Shown here on the San Carlos door style in Oak. Moss Green with Chocolate glaze is a Tinted Varnish with Glaze finish.



VILLA GREEN

Shown here on the Carmelo door style in Maple. Villa Green is a Tinted Varnish-based Specialty Color.



MOSS GREEN WITH LATTÉ GLAZE

Shown here on the Woodfield door style in Maple. Moss Green with Latté glaze is a Tinted Varnish with Glaze finish.

How to pair green cabinet colors with other cabinet colors



A specialty color for Maple cabinetry The VILLA FINISH results in a look that suggests brush strokes along the face of the


and will blend throughout the cabinetry.

Shown here on the Carmelo door style in Maple. Villa Green is a Tinted Varnish-based Specialty Color.

Villa

VILLA GREEN

Moss Green with Latté glaze on Maple paired with Nutmeg with Chocolate glaze on Cherry



Villa Green on Maple paired with Paprika with Ebony glaze on Cherry




Moss Green on Oak paired with Toffee with Chocolate glaze on Oak




SAGE

Shown here on the Hanover door style in Maple. Sage is a Tinted Varnish finish.



SAGE WITH EBONY GLAZE

Shown here on the Hanover door style in Maple. Sage with Ebony glaze is a Tinted Varnish with Glaze finish.



SAGE WITH NICKEL GLAZE

Shown here on the Hanover door style in Maple. Sage with Nickel glaze is a Tinted Varnish with Glaze finish.



SAGE

Shown here on Maple.



Shown here on Maple.



SAGE WITH EBONY GLAZE

Shown here on Maple.



SAGE WITH NICKEL GLAZE

Shown here on Oak.

SAGE




SAGE WITH CHOCOLATE GLAZE

Shown here on Oak.



SAGE WITH EBONY GLAZE

Shown here on Oak.



SAGE WITH NICKEL GLAZE

Shown here on Oak.



Our entire selection of Red cabinet colors can be viewed on www.fieldstonecabinetry.com.

Best selling Red colors




How to pair red cabinet colors with other cabinet colors



Burgundy on Cherry paired with Mocha on Cherry



Brittany on Cherry paired with Macadamia on Maple



PAPRIKAShown here on the Hanover door style in Cherry. Paprika is a Stain finish.



Shown here on the Rockingham door style in Rustic Alder.
Homestead Red is a Tinted Varnish-based

Homestead Red is a Tinted Varnish-base Specialty Color.



BRITTANYShown here on the Reading door style in Cherry. Brittany is a Stain finish.



BRITTANY WITH CHOCOLATE GLAZE Shown here on the Seville door style in Cherry. Brittany with Chocolate glaze is a Stain with Glaze finish.



Favorite Red colors



BRITTANY WITH EBONY GLAZEShown here on the Woodfield door style in Cherry.
Brittany with Ebony glaze is a Stain with Glaze finish.



PAPRIKA WITH CHOCOLATE GLAZE
Shown here on the Breton door style in Maple.
Paprika with Chocolate glaze is a Stain with
Glaze finish.



PAPRIKA WITH EBONY GLAZE Shown here on the Recina door style in Cherry. Paprika with Ebony glaze is a Stain with Glaze finish.



BURGUNDYShown here on the Cologne door style in Cherry.
Burgundy is a Stain finish.



BURGUNDY WITH EBONY GLAZEShown here on the Pearlside door style in Cherry.
Burgundy with Ebony glaze is a Stain with Glaze finish.



PAPRIKAShown here on the Bellmonte door style in Maple. Paprika is a Stain finish.



See page four for important information about custom colors. Red colors from the Custom Collection include:



CUSTOM BARN RED WITH CHOCOLATE GLAZE

Shown here on the Princeton door style in Maple. Barn Red with Chocolate glaze is a Custom Tinted Varnish with Glaze finish with Cottage Distressing.



CUSTOM FRONT DOOR RED

Shown here on the Farmington door style in Maple. Front Door Red is a Custom Tinted Varnish finish.

Our entire selection of Red cabinet colors can be viewed on www.fieldstonecabinetry.com.

The *newest* Red colors



CRANBERRY

Shown here on the Hanover door style in Maple. Cranberry is a Tinted Varnish finish.



CRANBERRY WITH EBONY GLAZE

Shown here on the Hanover door style in Maple. Cranberry with Ebony glaze is a Tinted Varnish with Glaze finish.



CRANBERRY WITH CHOCOLATE GLAZE

Shown here on the Hanover door style in Maple. Cranberry with Chocolate glaze is a Tinted Varnish with Glaze finish.



CRANBERRY WITH NICKEL GLAZE

Shown here on the Hanover door style in Maple. Cranberry with Nickel glaze is a Tinted Varnish with Glaze finish.



ENERGETIC RED



Specialty Colors are cabinetry finishes that take your room to a whole new level. Artistic effects are added to popular colors to add character and in some cases, an heirloom feel.

Homestead Red

A specialty color for Alder and Rustic Alder

HOMESTEAD RED IS A DEEP RED TINTED VARNISH with several distressing techniques that are applied randomly and heavily. Distressing marks are **1. rounded corners 2. worn edges 3. knife cuts 4. abundant worm holes 5. rasping 6. dips 7. light chain distressing** and **8. chiseling**. They are applied to drawers, doors and throughout the cabinetry. A protective topcoat completes the look. The finish is oven cured for durability. Homestead Red is available on all Alder and Rustic Alder door styles.



HOMESTEAD REDShown here on the Hartford door style in Alder.

Homestead Red is a Tinted Varnish-based Specialty Color.







The *newest* Blue colors



BREEZE WITH CHOCOLATE GLAZE

Shown here on the Hanover door style in Maple. Breeze with Chocolate glaze is a Tinted Varnish with Glaze finish.



BREEZE WITH EBONY GLAZE

Shown here on the Hanover door style in Maple. Breeze with Ebony glaze is a Tinted Varnish with Glaze finish.



BREEZE WITH NICKEL GLAZE

Shown here on the Hanover door style in Maple. Breeze with Nickel glaze is a Tinted Varnish with Glaze finish.



BREEZE

Shown here on Maple.



BREEZE WITH CHOCOLATE GLAZE

Shown here on Maple.



BREEZE WITH EBONY GLAZE

Shown here on Maple.



BREEZE WITH NICKEL GLAZE

Shown here on Maple.



BREEZE

Shown here on Oak.



BREEZE WITH CHOCOLATE GLAZE Shown here on Oak.


BREEZE WITH EBONY GLAZE

Shown here on Oak.



BREEZE WITH NICKEL GLAZE

Shown here on Oak.



The *newest* Blue colors



CAPRI

Shown here on the Hanover door style in Maple. Capri is a Tinted Varnish finish.



CAPRI WITH CHOCOLATE GLAZE

Shown here on the Hanover door style in Maple. Capri with Chocolate glaze is a Tinted Varnish with Glaze finish.




CAPRI WITH NICKEL GLAZE

Shown here on the Hanover door style in Maple. Capri with Nickel glaze is a Tinted Varnish with Glaze finish.



CAPRI

Shown here on Maple.



CAPRI WITH CHOCOLATE GLAZE

Shown here on Maple.



CAPRI WITH EBONY GLAZE

Shown here on Maple.



CAPRI WITH NICKEL GLAZE

Shown here on Maple.



CAPRI

Shown here on Oak.



CAPRI WITH CHOCOLATE GLAZE

Shown here on Oak.



CAPRI WITH EBONY GLAZE

Shown here on Oak.



CAPRI WITH NICKEL GLAZE

Shown here on Oak.



See page four for important information about custom colors. Blue colors from the Custom Collection include:

CUSTOM SKY BLUE

Shown here on the Hudson door style in Maple. Sky Blue is a Custom Tinted Varnish finish.



CUSTOM NAVAL

Shown here on the Brighton door style in Maple. Naval is a Custom Tinted Varnish finish.

Our entire selection of Blue cabinet colors can be viewed on www.fieldstonecabinetry.com.

Best Selling Blue colors



BLUEBERRY

Shown here on the Hanover door style in Maple. Blueberry is a Tinted Varnish finish.



CRYSTAL FOG

Shown here on the Cologne door style in Maple. Crystal Fog is a Tinted Varnish finish.



BLUEBERRY WITH NICKEL GLAZE

Shown here on the Hanover door style in Maple. Blueberry with Nickel glaze is a Tinted Varnish with Glaze finish.



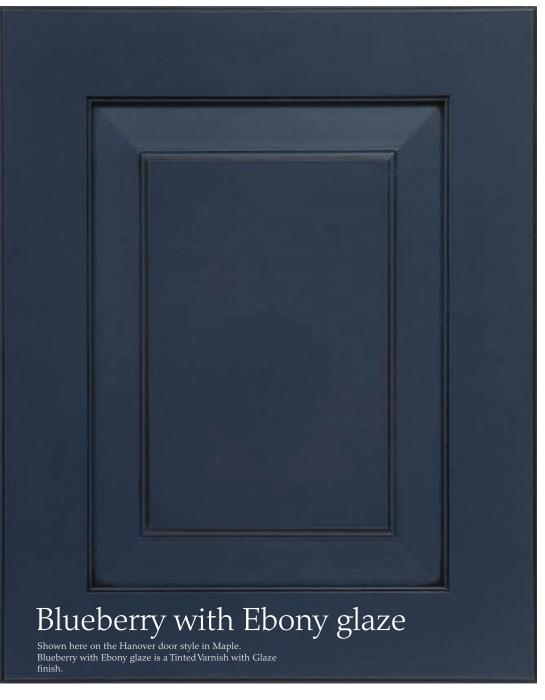
BLUEBERRY WITH CHOCOLATE GLAZE


Shown here on the Hanover door style in Maple. Blueberry with Chocolate glaze is a Tinted Varnish with Glaze finish.



SHOW STOPPING BLUE

Favorite Blue colors





CRYSTAL FOG WITH BRONZE GLAZE
Shown here on the Hanover door style in Oak.
Crystal Fog with Bronze glaze is a Tinted Varnish with Glaze finish.



CRYSTAL FOG WITH CHOCOLATE GLAZEShown here on the San Carlos door style in Maple.
Crystal Fog with Chocolate Glaze is a Tinted Varnish with Glaze finish.


How to pair blue cabinet colors with other cabinet colors



Crystal Fog on Maple paired with Chestnut with Ebony glaze on Cherry



Blueberry with Chocolate glaze on Maple paired with Marshmallow Cream on Maple




Blueberry with Nickel glaze on Oak paired with Macadamia on Maple



Find out more about Stains, Tinted Varnish and Glaze on page 111.

Our complete collection of Tinted Varnish cabinet colors is shown below.



Our complete collection of Specialty cabinet colors is shown below.



character for your cabinetry Artisan Effects



Bainbridge door style in Cherry finished in Toffee with Chocolate glaze Bainbridge door style in Cherry finished in Toffee with Chocolate glaze and Cottage Distressing Bainbridge door style in Cherry finished in Toffee with Chocolate glaze and Old World Distressing

ARTISAN EFFECTS



Hanover door style in Alder finished in Homestead Fog.



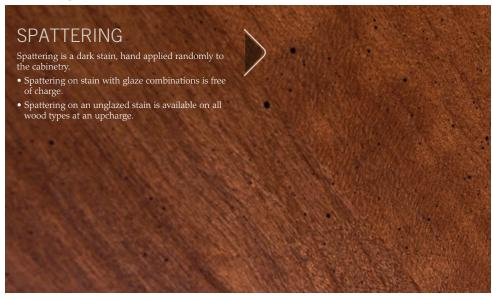
DISTRESSING ILLUSTRATED


FIELDSTONE CABINETRY USES SEVERAL TECHNIQUES to add character and appeal to cabinetry. They are illustrated on these two pages. All of our distressing marks are added by hand. There is no machine and there is no robot that can successfully duplicate what the eyes and hands of an artisan achieve through personal handling of the cabinetry.

CHISELING

Chiseling is used to create Homestead.

A Light Touch









Speckling is used to create Chateaux.

ARTISAN EFFECTS



Dips are used to create Chateaux and Homestead and they are included in Old World Distressing.



Knife Cuts are used to create Chateaux and Homestead and they are included in Old World Distressing.



Padding is used to create Chateaux.




Rounded Corners are used to create Amaretto, Bordeaux, Chateaux, Homestead, Licorice, Linen and Oatmeal. They are included in Cottage Distressing and Old World Distressing.




 $\mbox{\it Rub}\mbox{\it Through}$ is used to create Amaretto and Bordeaux.



Speckling is used to create Linen.



Abundant Worm Holes are used to create Homestead.



Worm Holes are used to create Chateaux and they are included in Old World Distressing.



Worn Edges are used to create Amaretto, Bordeaux, Chateaux, Homestead, Licorice, Linen and Oatmeal. They are included in Cottage Distressing and Old World Distressing.







ARTISAN EFFECTS COTTAGE DISTRESSING







Bainbridge door style in Maple finished in Butterscotch with Chocolate glaze and Old World Distressing



Arcata door style in Cherry finished in Cappuccino with Chocolate glaze and Old World Distressing



Vienna door style in Maple finished in Stone with Ebony glaze and Old World Distressing

Look for this icon on pages 62–63 for color

combinations available with

Old World

Distressing.



Monte Carlo door style in Hickory finished in Cappuccino with Chocolate glaze and Old World Distressing

OLD WORLD DISTRESSING BLENDS YOUR NEW CABINETRY WITH TODAY'S POPULAR DISTRESSED FURNITURE PIECES. Certain distressing techniques are randomly applied to the face of your cabinetry throughout the design. These techniques (illustrated at right) are:

- 1. rounded corners
- 2. light chain distressing
- 3. worm holes
- 4. dips
- 5. rasping
- 6. knife cuts
- 7. worn edges.

ARTISAN EFFECTS OLD WORLD DISTRESSING



every look, every budget Door Styles

100+ door styles in six style families

Cottage/Shabby Chic Contemporary

Transitional

Traditional

Ornate

Arts & Crafts/Shaker/Mission

MANTECA

Color Toffee with Ebony glaze and Cottage Distressing **Wood Type** Alder

WELCOMING COTTAGE/SHABBY CHIC



ALEDO Color Mushroom with Latté glaze **Wood Type** Maple



ARCATA
Color Macadamia with Chocolate glaze
Wood Type Maple



ATHENS INSET Color Licorice Wood Type Maple



AVONSDALE
Color Macadamia with Bronze glaze
Wood Type Oak



HAMPTON Color Stone with Ebony glaze **Wood Type** Maple



HARBOR
Color White with Chocolate glaze
Wood Type Maple



HARTFORD Color Shale Wood Type Maple



HERITAGE
Color Champagne with Chocolate glaze
Wood Type Oak



LACROSSE INSET Color Linen White Wood Type Maple



PORTLAND
Color Rattan with Chocolate glaze
Wood Type Cherry



VENETIAN Color White with Chocolate glaze **Wood Type** Maple



VIENNA Color Marshmallow Cream Wood Type Maple

STRIKING CONTEMPORARY



CARMELO Color Natural Wood Type Cherry



COLOGNE Color Java Wood Type Cherry



GRIFFITH
Color Peppercorn with Ebony glaze
Wood Type Oak



HUDSON Color Toffee Wood Type Alder



MANTECA
Color Cappuccino with Chocolate glaze
Wood Type Lyptus



MILAN
Color Slate
Wood Type Cherry



OTHELLO
Color Natural with Chocolate glaze
Wood Type Maple



OXFORD
Color Mocha
Wood Type Cherry



RIVERDALE Color Mocha with Ebony glaze Wood Type Maple



VANCE Color Natural Wood Type Maple



VESPER
Color Rye with Ebony glaze
Wood Type Cherry



WATERWAY Color Natural Wood Type Cherry

SLAB DOORS





AERO Color Slate Wood Type Cherry



MONROE Color Java Wood Type Alder



TACOMA
Color Butterscotch
Wood Type Maple



TEMPE Color Toffee with Chocolate glaze Wood Type Lyptus



WAYBURG Color Slate with Nickel glaze Wood Type Cherry





BRETON
Color Stone with Chocolate glaze
Wood Type Maple



CANNES Color Slate with Ebony glaze **Wood Type** Hickory



COLOGNE
Color Caramel
Wood Type Maple



COMMERCE Color Marshmallow Cream Wood Type Maple



MANTECA
Color Cappuccino with Chocolate glaze
Wood Type Lyptus



MILAN Color Slate Wood Type Cherry



RALLY
Color Toffee with Chocolate glaze
Wood Type Cherry



RECINA Color Slate with Ebony glaze Wood Type Oak



SEVILLE Color Chestnut Wood Type Cherry



VANCE
Color Rye with Ebony glaze
Wood Type Alder



VERSAILLES Color Graphite with Ebony glaze **Wood Type** Maple



WATERWAY
Color Caramel with Chocolate glaze
Wood Type Maple

BALANCED TRANSITIONAL



CORAL HILLS Color Chestnut Wood Type Walnut



HANOVER Color Nutmeg with Chocolate glaze Wood Type Lyptus



HOLLISTER Color Black Wood Type Maple



HUDSON Color Harvest Wood Type Walnut



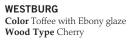
RIVERDALE Color Caramel Wood Type Maple



ROMANCE Color Caramel with Chocolate glaze Wood Type Maple



WAYBURG Color Cappuccino Wood Type Hickory







HONEST LINES ARTS & CRAFTS/SHAKER/MISSION



BERKELEY Traditional Overlay
Color Chestnut
Wood Type Alder



BRIGHTON Traditional Overlay Color Toffee with Chocolate glaze Wood Type Rustic Alder



BRISTOL Color Caramel Wood Type Maple



BUENA VISTA Color Oregano Wood Type Hickory



FARMINGTON Color Cappuccino Wood Type Walnut



FULLVILLE Color Mocha Wood Type Alder



LAMESA Color Pearl with Latté glaze Wood Type Maple



MANCHESTER Color Cappuccino Wood Type Alder



MANTECA Color Natural Wood Type Walnut



MILAN
Color Natural with Chocolate glaze
Wood Type Maple





AUGUSTINE
Color Nutmeg with Chocolate glaze
Wood Type Cherry



BAYPORT
Color Mocha with Ebony glaze
Wood Type Cherry



BELAIRE Color Villa Mushroom Wood Type Maple



ENFIELD Color Villa Ivory Wood Type Maple



EVERLY Color Shale with Chocolate glaze **Wood Type** Maple



GLEN COVE Color Butterscotch with Chocolate glaze Wood Type Maple



GULFPORT
Color Rattan with Ebony glaze
Wood Type Cherry



PARKSIDE Color Marshmallow Cream Wood Type Maple



PEARLSIDE Color Peppercorn Wood Type Maple



READING Color Brittany Wood Type Cherry



RODEO Color Burgundy Wood Type Cherry



SHEYENNE Color Natural with Chocolate glaze Wood Type Rustic Alder

OVER THE TOP ORNATE





ALEDO Color Chestnut Wood Type Cherry



ARCATA
Color Chestnut with Ebony glaze
Wood Type Cherry



ARDEN Traditional Overlay Color Nutmeg with Chocolate glaze Wood Type Cherry



ASHFORD Traditional Overlay
Color Toffee
Wood Type Hickory



AVONSDALE
Color Mocha with Ebony glaze
Wood Type Hickory



BAINBRIDGE Color Oregano Wood Type Walnut



BELLMONTE Color Paprika Wood Type Hickory



CHARLESTON
Color Chestnut with Ebony glaze
Wood Type Cherry



HARBOR
Color Rattan with Chocolate glaze
Wood Type Alder



HARTFORD Color Harvest Wood Type Cherry



JAMESBURG Color Oregano Wood Type Cherry



JUNIPER
Color Butterscotch with Chocolate glaze
Wood Type Cherry

ALWAYS IN STYLE TRADITIONAL



AUDUBON Traditional Overlay Color Chestnut Wood Type Hickory



HAMPTON Color Toffee with Chocolate glaze Wood Type Oak



Color Nutmeg with Ebony glaze Wood Type Cherry





MONTE CARLO
Color Slate with Chocolate glaze
Wood Type Alder



MONTEREY
Color Rattan with Ebony glaze
Wood Type Alder



OTHELLO Color Butterscotch Wood Type Maple



OXFORD
Color Toffee with Chocolate glaze
Wood Type Cherry



RALEIGH Traditional Overlay Color Toffee with Chocolate glaze Wood Type Oak



RIDGEWAY
Color Champagne with Chocolate glaze
Wood Type Hickory



ROCKINGHAM Color Macadamia with Bronze glaze Wood Type Maple



PRINCETON

Color Driftwood with Nickel glaze Wood Type Lyptus

SOMERSET Traditional Overlay Color Java Wood Type Cherry



STANTON
Color Butterscotch with Ebony glaze
Wood Type Cherry



STRATFORD Color Hazelnut Wood Type Walnut



SUNNYDALE Color Harvest Wood Type Cherry

TIMELESS BEAUTY TRADITIONAL



PACIFIC GROVE
Color Cappuccino with Chocolate glaze
Wood Type Hickory



PIERSON Color Paprika Wood Type Hickory



PORTLAND
Color Nutmeg with Chocolate glaze
Wood Type Alder



PRESCOTT Color Mocha Wood Type Hickory



ROSEBURG Color Ryee Wood Type Walnut



SAN CARLOS Color Natural Wood Type Cherry



SEDONA Traditional Overlay Color Chestnut Wood Type Hickory



SHELBURNE
Color Driftwood with Ebony glaze
Wood Type Rustic Hickory



TREMONT Traditional Overlay
Color Caramel
Wood Type Maple



VENETIAN
Color Marshmallow Cream
Wood Type Maple



VIENNA
Color Butterscotch with Chocolate glaze
Wood Type Maple



WOODFIELD Color Harvest with Ebony glaze Wood Type Cherry

Fieldstone Cabinetry's overlay door collection is shown on pages 86–94. To best illustrate the profiles, each door is shown in Maple finished in Natural.



ARDEN Traditional Overlay Available in these wood types: A5 | C6 | H3 | L6 | M6 | O2 $\triangle A5 \mid \triangle C6+6\% \mid \triangle H3+6\%$ Drawer header is slab R/\(\subseteq\)/FR/B/PS Standard edge is F
Optional Edges A/D/H/L/M/Z



ASHFORD Traditional Overlay Available in these wood types: $A2 \mid C2 \mid H2 \mid M2 \mid O1 \mid \triangle A2$ Drawer header is slab R/□/FR/B Standard edge is F Optional Edges A/D/H/L/M/Z



AUDUBON Traditional Overlay Available in these wood types: $A6 \mid C6 \mid H3 \mid M6 \mid O2 \mid \triangle A6$ Drawer header is slab R/□/FR/B Standard edge is F Optional Edges A/D/H/L/M/Z



BRIGHTON Traditional Overlay Available in these wood types: $A2 \mid C2 \mid H2 \mid M2 \mid O1 \mid \triangle A2$ Drawer header is slab □/FR/B Standard edge is L Optional Edges A/D/F/H/M/Z



BERKELEY Traditional Overlay Available in these wood types: A6 | C6 | H3 | M6 | O2 | △A6 Drawer header is slab □/FR/B Standard edge is L Optional Edges A/D/F/H/M/Z



RALEIGH Traditional Overlay Available in these wood types: A5 | C6 | H3 | M6 | O2 Drawer header is slab R/\(\subseteq\)/FR/B/PS Standard edge is **F** Optional Edges A/D/H/L/M/Z



SOMERSET Traditional Overlay Available in these wood types: A2 | C2 | H1 | M2 | O1 | △A2 Drawer header is slab R/□/FR/B Standard edge is ${f F}$ Optional Edges A/D/H/L/M/Z



SEDONA Traditional Overlay Available in these wood types: A6 | C6 | H3 | M6 | O2 | △A6 Drawer header is slab R/□/FR/B Standard edge is **F** Optional Edges A/D/H/L/M/Z



TREMONT Traditional Overlay Available in these wood types: A5 | C6 | H3 | L6 | M6 | O2 △A5 | △C6+6% | △H3+6% Drawer header is slab R/\(\subseteq /FR/B/PS Standard edge is ${\bf F}$ Optional Edges A/D/H/L/M/Z

WOOD TYPES

- Alder Α
- C Cherry
- Н Hickory
- T. Lyptus
- Maple
- 0 Oak
- Q Quarter Sawn Oak
- Rustic Δ
- Walnut

OPTIONAL EDGES

illustrated on page 101

- A Edge
- D Decorator Edge
- F Edge F
- H Edge
- L Edge L
- M M Edge
- Z2 Edge

OPTIONS

illustrated on pages 100-103

- Regent Profile
- Furniture Pegs
- Five-Piece Drawer Header
- Rolled Profiled Drawer Header
- Scooped Profiled Drawer Header

Talk to your Fieldstone Cabinetry dealer about these options for Traditional Overlay door styles.

- B Bevel Pulls
- FR Finger Routes

ARTISAN EFFECTS

Cottage Distressing illustrated on pages 68–69

Light Chain Distressing illustrated on page 66

Old World Distressing illustrated on pages 70-71 Spattering illustrated on page 66



TRADITIONAL OVERLAY shows more of the cabinet face frame, illustrated here by the Tremont door style.

OVERLAY DOOR STYLES



AERO
Available in these wood types:
A6 | C6 | H3 | M6 | O2
Drawer header is slab
Standard edge is A
Optional Edges D/F/H/L/M/Z



ALEDO
Available in these wood types:
A9 | C9 | M9 | △A9
Drawer header is five-piece
Standard edge is UNIQUE
Optional Edges not available



Available in these wood types:
A9 | C9 | M9 | △A9
Drawer header is five-piece
PR
Standard edge is UNIQUE
Optional Edges not available



AUGUSTINE

Available in these wood types:

C9 | H7 | M9 | O6

Drawer header is five-piece

PR

Standard edge is Z

Optional Edges A/D/F/H/L/M



AVONSDALE

Available in these wood types:

A9 | C9 | H7 | M9 | O6 | △A9

Drawer header is slab

R/□/5

Standard edge is Z

Optional Edges A/D/F/H/L/M



 $\begin{array}{l} \textbf{BAINBRIDGE} \\ \text{Available in these wood types:} \\ \textbf{A6 | C7 | H6 | L7 | M7 | O4} \\ \triangle \textbf{A6 | } \triangle \textbf{C7+6\% | } \triangle \textbf{H6+6\% | W7} \\ \text{Drawer header is slab} \\ \textbf{R} \square \textbf{5/PS} \\ \text{Standard edge is F} \\ \text{Optional Edges A/D/H/L/M/Z} \\ \end{array}$



BAYPORT

Available in these wood types:

A10 | C10 | M10 | △A10

Drawer header is five-piece

Standard edge is UNIQUE

Optional Edges not available



BELAIRE

Available in these wood types:

A10 | C10 | M10 | △A10

Drawer header is five-piece

PR

Standard edge is UNIQUE

Optional Edges not available



MODERN OVERLAY shows less of the cabinet face frame, illustrated here by the Bainbridge door style.



BELLMONTE
Available in these wood types:
C5 | H3 | M4 | O3
Drawer header is five-piece
Standard edge is UNIQUE
Optional Edges not available



BRETON

Available in these wood types:
C5 | H3 | M4 | O3

Drawer header is five-piece
Standard edge is UNIQUE

Optional Edges not available



BRISTOL
Available in these wood types:
A5 | C2 | H2 | M2 | O1 | △A5
W2
Drawer header is slab
□/5
Standard edge is L
Optional Edges A/D/F/H/M/Z

Fieldstone Cabinetry's overlay door collection is shown on pages 86–94. To best illustrate the profiles, each door is shown in Maple finished in Natural.



BUENA VISTA

Available in these wood types:

A7 | C7 | H6 | M7 | O4 | △A7 | W7

Drawer header is slab

□/5

Standard edge is L

Optional Edges A/D/F/H/M/Z



CANNES
Available in these wood types:
C8 | H6 | M7
Drawer header is five-piece
Standard edge is L
Optional Edges not available



CARMELO
Available in these wood types:
C5 | H3 | M4 | O3
Drawer header is five-piece
Standard edge is L
Optional Edges not available



CHARLESTON

Available in these wood types:
A6 | C7 | H6 | M7 | O4

Drawer header is slab
R/□/5/PR

Standard edge is Z

Optional Edges A/D/F/H/L/M



EVERLY
Available in these wood types:
A10 | C10 | M10 | △A10
Drawer header is five-piece
Standard edge is UNIQUE
Optional Edges not available



FARMINGTON

Available in these wood types:

A5 | C6 | H4 | L6 | M5 | O3 | Q7

△A5 | W6

Drawer header is slab

□/5

Standard edge is L

Optional Edges A/D/F/H/M/Z





GULFPORT
Available in these wood types:
C9 | L9 | M8
Drawer header is five-piece
Standard edge is A
Optional Edges not available



HARBOR
Available in these wood types:
A7 | C7 | H6 | L7 | M7 | O5
△A7
Drawer header is slab
R/□/5
Standard edge is Z
Optional Edges A/D/F/H/L/M



HARTFORD

Available in these wood types:
A9 | C9 | H8 | L9 | M9 | O7

Drawer header is slab
R/□/5/PR

Standard edge is Z

Optional Edges A/D/F/H/L/M



HERITAGE
Available in these wood types:
A9 | C9 | H8 | M9 | O7
Drawer header is slab
R/□/5
Standard edge is Z
Optional Edges A/D/F/H/L/M



HOLLISTER

Available in these wood types:

A7 | C7 | H6 | L7 | M7 | O4

△A7 | W7

Drawer header is slab

□/5

Standard edge is H

Optional Edges A/D/F/L/M/Z

OVERLAY DOOR STYLES



COLOGNE

Available in these wood types: C8 | H6 | M7
Drawer header is five-piece
Standard edge is H
Optional Edges not available



COMMERCE

Available in these wood types:

A5 | C5 | H3 | M3 | O2 | Q7

△A5 | W5

Drawer header is slab

□/5

Standard edge is L

Optional Edges A/D/F/H/M/Z



CORAL HILLS

Available in these wood types:

A8 | C8 | H6 | M8 | O6 | Q9

A8 | W8

Drawer header is slab

|/5

Standard edge is L

Optional Edges A/D/F/H/M/Z



ENFIELD

Available in these wood types: A10 | C10 | M10 | △A10 Drawer header is five-piece PR Standard edge is UNIQUE Optional Edges not available



GLEN COVE

Available in these wood types: C9 | L9 | M8
Drawer header is five-piece PS
Standard edge is A

Optional Edges not available



GRIFFITH

Available in these wood types: C5 | H3 | M4 | O3
Drawer header is five-piece
Standard edge is D
Optional Edges A/F/H/L/M/Z



HAMPTON



HANOVER

Available in these wood types:

A6 | C7 | H6 | L7 | M7 | O4

\[\Delta 6 | W7 \]
\]
Drawer header is slab
\[\Delta 5/PS \]
Standard edge is H
Optional Edges A/D/F/L/M/Z

WOOD TYPES

A Alder

C Cherry

H Hickory

L Lyptus

M MapleO Oak

Q Quarter Sawn Oak

 \triangle Rustic

W Walnut

OPTIONS

illustrated on pages 100–103

R Regent Profile

☐ Furniture Pegs

5 Five-Piece Drawer Header

PR Rolled Profiled Drawer Header

PS Scooped Profiled Drawer Header

OPTIONAL EDGES

illustrated on page 101

A A Edge

D Decorator Edge

F F Edge

H H Edge

L L Edge

M M Edge

Z Z2 Edge

ARTISAN EFFECTS

Cottage Distressing illustrated on pages 68–69

Light Chain Distressing illustrated

on page 66
Old World Distressing illustrated on pages 70–71

Spattering illustrated on page 66

Designers, we have included the price column for each door style and wood type in this brochure. For overlay door styles, you'll find it under each door, in the third row of information

Price columns don't change often, but they do change, so when you prepare a quote, always check the current Door Column Pricing. Price columns in this brochure are for quick comparison ONLY.

Fieldstone Cabinetry's overlay door collection is shown on pages 86–94. To best illustrate the profiles, each door is shown in Maple finished in Natural.



HUDSON
Available in these wood types:
A5 | C6 | H3 | L6 | M5 | O2
△A5 | W6
Drawer header is slab
□/5
Standard edge is H
Optional Edges A/D/F/L/M/Z



JAMESBURG
Available in these wood types:
C6 | H5 | M6 | O5
Drawer header is five-piece
Standard edge is UNIQUE
Optional Edges not available



JUNIPER
Available in these wood types:
C9 | H8 | M9 | O8
Drawer header is five-piece
PR
Standard edge is UNIQUE
Optional Edges not available



LAMESA
Available in these wood types:
A9 | C9 | H7 | M9 | O6 | △A9
Drawer header is slab
□/5
Standard edge is L
Optional Edges A/D/F/H/M/Z



MONROE
Available in these wood types:
A6 | C6 | H3 | M6 | O2
Drawer header is slab
Standard edge is M
Optional Edges A/D/F/H/L/Z



Available in these wood types:
A6 | C7 | H6 | L7 | M7 | O5
△A6 | W7
Drawer header is slab
R/□/5/PR
Standard edge is Z
Optional Edges A/D/F/H/L/M



MONTEREY
Available in these wood types:
A6 | C7 | H6 | L7 | M7 | O5
△A6 | W7
Drawer header is slab
R/□/5
Standard edge is Z
Optional Edges A/D/F/H/L/M



OTHELLO
Available in these wood types:
A10 | C10 | H9 | L10 | M9 | O8
Drawer header is slab

|/5
Standard edge is L
Optional Edges A/D/F/H/M/Z



PIERSON
Available in these wood types:
C6 | H5 | M6 | O5
Drawer header is five-piece
Standard edge is UNIQUE
Optional Edges not available



PORTLAND
Available in these wood types:
A9 | C9 | H7 | M9 | O6
Drawer header is slab
\[\sqrt{5/PS} \]
Standard edge is D
Optional Edges A/F/H/L/M/Z



PRESCOTT

Available in these wood types:

C7 | H6 | L7 | M7

Drawer header is five-piece
PR

Standard edge is UNIQUE

Optional Edges not available



PRINCETON

Available in these wood types:
C7 | H6 | L7 | M6

Drawer header is five-piece
Standard edge is UNIQUE

Optional Edges not available

OVERLAY DOOR STYLES



MADISON

Available in these wood types:

A6 | C7 | H6 | L7 | M7 | O4

△A6 | △C7+6% | △H6+6%

Drawer header is slab R/□/5/PR Standard edge is **Z** Optional Edges A/D/F/H/L/M



Available in these wood types: $A6 \mid C6 \mid H6 \mid M6 \mid O5 \mid \triangle A6$ Drawer header is slab Standard edge is L Optional Edges A/D/F/H/M/Z



MANTECA

Available in these wood types: A7 | C7 | H6 | L7 | M7 | O5 △A7 | W7 Drawer header is slab □/5 Standard edge is L

Optional Edges **A/D/F/H/M/Z**



△A5 | W6 Drawer header is slab Standard edge is L Optional Edges A/D/F/H/M/Z



OXFORD

Available in these wood types: A7 | C7 | H6 | L7 | M6 | O4 Drawer header is slab □/5 Standard edge is ${\bf L}$

Optional Edges A/D/F/H/M/Z



PACIFIC GROVE

Available in these wood types: C9 | H8 | M9 | O8 Drawer header is five-piece PR Standard edge is **UNIQUE**

Optional Edges not available



PARKSIDE

Available in these wood types: A10 | C10 | M10 | △A10 Drawer header is five-piece Standard edge is **UNIQUE** Optional Edges not available



PEARLSIDE

Available in these wood types: A10 | C10 | M10 | △A10 Drawer header is five-piece

Standard edge is **UNIQUE** Optional Edges not available

WOOD TYPES

Alder

C Cherry

Η Hickory

Lyptus

M Maple

Oak Q Ouarter Sawn Oak

Rustic

Walnut

OPTIONS

illustrated on pages 100-103

Regent Profile

Furniture Pegs

Five-Piece Drawer Header

PR Rolled Profiled Drawer

PS Scooped Profiled Drawer Header

OPTIONAL EDGES

illustrated on page 101

A Edge A

D Decorator Edge

F Edge

H Edge н

L L Edge

M M Edge

Z2 Edge

ARTISAN EFFECTS

Cottage Distressing illustrated on pages 68-69

Light Chain Distressing illustrated on page 66
Old World Distressing illustrated

on pages 70-71

Spattering illustrated on page 66

Designers, we have included the price column for each door style and wood type in this brochure. For overlay door styles, you'll find it under each door, in the third row

Price columns don't change often, but they do change, so when you prepare a quote, always check the current Door Column Pricing. Price columns in this brochure are for quick comparison ONLY.

Fieldstone Cabinetry's overlay door collection is shown on pages 86–94. To best illustrate the profiles, each door is shown in Maple finished in Natural.



RALLY
Available in these wood types:
A10 | C10 | M10 | △A10
Drawer header is five-piece
PS
Standard edge is L
Optional Edges A/D/F/H/M/Z



READING

Available in these wood types:

A10 | C10 | M10 | △A10

Drawer header is five-piece
PR

Standard edge is UNIQUE

Optional Edges not available



RECINA
Available in these wood types:
C5 | H3 | M4 | O3
Drawer header is five-piece
Standard edge is L
Optional Edges not available



RIDGEWAY

Available in these wood types:

A6 | C6 | H5 | M5 | O5

△A6 | W6

Drawer header is slab

R/□/5/PR

Standard edge is L

Optional Edges A/D/F/H/M/Z



ROSEBURG
Available in these wood types:
A3 | C3 | H2 | M2 | O2 | △A3
W3
Drawer header is slab
R/□/5
Standard edge is L
Optional Edges A/D/F/H/M/Z



SAN CARLOS
Available in these wood types:
C6 | H5 | M6 | O5
Drawer header is five-piece
Standard edge is UNIQUE
Optional Edges not available



 $\begin{array}{l} \textbf{SHELBURNE} \\ \textbf{Available in these wood types:} \\ \textbf{A6} & \mid \textbf{C7} \mid \textbf{H6} \mid \textbf{L7} \mid \textbf{M7} \mid \textbf{O4} \\ \triangle \textbf{A6} & \mid \triangle \textbf{C7+6\%} \mid \triangle \textbf{H6+6\%} \mid \textbf{W7} \\ \textbf{Drawer header is slab} \\ \textbf{R} \middle | \textbf{J} \middle | \textbf{F} \middle | \textbf{R} \\ \textbf{Standard edge is Z} \\ \textbf{Optional Edges A/D/F/H/L/M} \end{array}$



SHEYENNE

Available in these wood types:

A10 | C10 | M9 | △A10

Drawer header is five-piece

Standard edge is UNIQUE

Optional Edges not available



SYCAMORE

Available in these wood types:

A10 | C10 | M9 | △A10

Drawer header is five-piece

PR

Standard edge is UNIQUE

Optional Edges not available



TACOMAAvailable in these wood types: **C6** | **M6**Drawer header is slab
Standard edge is **L**Optional Edges not available



TEMPE
Available in these wood types:
A6 | C6 | H3 | L6 | M6 | O2
Q7 | W6
Drawer header is slab
Standard edge is L
Optional Edges D/F/H/Z



VANCE

Available in these wood types:

A7 | C7 | H6 | L7 | M7 | O6 | Q7

△A7

Drawer header is five-piece

Standard edge is L

Optional Edges F/H/M/Z

OVERLAY DOOR STYLES



RIVERDALE Available in these wood types: A10 | C10 | M10 | \triangle A10 Drawer header is five-piece Standard edge is L Optional Edges A/D/F/H/M/Z



Available in these wood types: A6 | C6 | H5 | M5 | O5 $\triangle A6 \mid W6$ Drawer header is slab Standard edge is L
Optional Edges A/D/F/H/M/Z



RODEO Available in these wood types: A10 | C10 | M10 | \triangle A10 Drawer header is five-piece Standard edge is **UNIQUE** Optional Edges not available



ROMANCE Available in these wood types: C5 | H3 | M4 | O3 Drawer header is five-piece Standard edge is **L** Optional Edges not available



SEVILLE Available in these wood types: C9 | H7 | M9 Drawer header is five-piece Standard edge is ${\bf H}$ Optional Edges not available



Available in these wood types: A7 | C7 | H6 | L7 | M7 | O4 △A7 | W7 Drawer header is slab R/□/5 Standard edge is F
Optional Edges A/D/H/L/M/Z



STRATFORD Available in these wood types: A3 | C3 | H1 | L3 | M2 | O1 | △A3 W3 Drawer header is slab R/□/5 Standard edge is **F** Optional Edges A/D/H/L/M/Z



Available in these wood types: C9 | H8 | M9 | O8 Drawer header is five-piece Standard edge is **UNIQUE** Optional Edges not available

WOOD TYPES

Alder

C Cherry

Η Hickory

Lyptus

M Maple Oak

Q Quarter Sawn Oak

Rustic

Walnut

OPTIONS

illustrated on pages 100-103

R Regent Profile

Furniture Pegs

Five-Piece Drawer Header

PR Rolled Profiled Drawer Header

PS Scooped Profiled Drawer Header

OPTIONAL EDGES

illustrated on page 101

A Edge

D Decorator Edge

F Edge

H H Edge

L L Edge M M Edge

Z2 Edge

ARTISAN EFFECTS

Cottage Distressing illustrated on pages 68-69

Light Chain Distressing illustrated

on page 66
Old World Distressing illustrated on pages 70-71

Spattering illustrated on page 66

Designers, we have included the price column for each door style and wood type in this brochure. For overlay door styles, you'll find it under each door, in the third row

Price columns don't change often, but they do change, so when you prepare a quote, always check the current Door Column Pricing. Price columns in this brochure are for quick comparison ONLY.

Fieldstone Cabinetry's overlay door collection is shown on pages 86–94. To best illustrate the profiles, each door is shown in Maple finished in Natural.



VENETIAN

Available in these wood types: A10 | C10 | M10 | \triangle A10 Drawer header is five-piece

Standard edge is UNIQUE Optional Edges not available



VESPER

Available in these wood types: A10 | C10 | H8 | L10 | M10 | O8 Q10 | \triangle A10 Drawer header is five-piece

Standard edge is L Optional Edges F/H/M/Z



VERSAILLES

Available in these wood types: **C9 | H7 | M9**

Drawer header is five-piece

Standard edge is L Optional Edges not available



VIENNA

Available in these wood types: $A10 \mid C10 \mid M10 \mid \triangle A10$ Drawer header is five-piece Standard edge is **UNIQUE** Optional Edges not available



WATERWAY

Available in these wood types: $A7 \mid C7 \mid H6 \mid M7 \mid O6 \mid \triangle A7$ Drawer header is slab

Standard edge is \boldsymbol{L} Optional Edges A/D/F/H/M/Z



Available in these wood types: A4 | C4 | H3 | M3 | O3 | △A4 Drawer header is slab □/5

Standard edge is \boldsymbol{L} Optional Edges A/D/F/H/M/Z



WESTBURG

Available in these wood types: $A7 \mid C7 \mid H6 \mid M7 \mid O6 \mid \triangle A7$ Drawer header is slab □/5/PS

Standard edge is \boldsymbol{L} Optional Edges A/D/F/H/M/Z



WOODFIELD

Available in these wood types:

Drawer header is five-piece

Standard edge is \mathbf{UNIQUE} Optional Edges not available



Alder Α

C Cherry

Η Hickory Lyptus

M Maple

0 Oak

Q

Quarter Sawn Oak

Rustic

W Walnut

OPTIONS

illustrated on pages 100–103

R Regent Profile

Furniture Pegs

Five-Piece Drawer Header **PR** Rolled Profiled Drawer Header

Scooped Profiled Drawer

Header

OPTIONAL EDGES

illustrated on page 101

A Edge

D Decorator Edge

F F Edge

Η H Edge

L L Edge

M M Edge

Z2 Edge

ARTISAN EFFECTS

Cottage Distressing illustrated on pages 68-69

Light Chain Distressing illustrated on page 66

Old World Distressing illustrated on pages 70-71

Spattering illustrated on page 66



XANDRA

Available in these wood types: A10 | C10 | H10 | L10 | M10 | O10 \triangle A10 | \triangle C10+6% | \triangle H10+6% Q10 Drawer header is slab

Standard edge is L

Optional Edges A/D/F/H/M/Z



NEWBURG

Available in White only Rigid Thermofoil only

Drawer header is slab Standard edge is **UNIQUE** Optional Edges not available

Designers, we have included the price column for each door style and wood type in this brochure. For overlay door styles, you'll find it under each door, in the third row of

Price columns don't change often, but they do change, so when you prepare a quote, always check the current Door Column Pricing. Price columns in this brochure are for quick comparison ONLY.







Fieldstone Cabinetry's inset door collection is shown on these two pages. To best illustrate the profiles, each door is shown in Maple finished in Natural.



ALLENDALE

Available in these wood types:
A12 | △A12 | C12 | L12
M11 | Q12
Drawer header is slab
PR/□/5
Optional Edges not available
Shown above:

Face Frame Flush Inset Drawer Header Standard slab



Available in these wood types:
A12 | △A12 | C12 | L12
M11 | Q12
Drawer header is slab
□/5
Optional Edges not available
Shown above:
Face Frame Beaded Inset
Drawer Header Standard slab



ATHENS

Available in these wood types:
A12 | △A12 | C12 | L12
M11 | Q12
Drawer header is slab
□/5

Optional Edges not available Shown above: Face Frame Flush Inset Drawer Header Standard slab CHARLAINE
Available in these wood types:
A11 | △A11 | C11 | L11

A11 | △A11 | C11 | L11 M11 | Q12Drawer header is slab

□/5

Optional Edges not available Shown above:

Face Frame Beaded Inset Drawer Header Standard slab



NOTYA

A11 | △A11 | C11 | L11 | M11 | Q11 |
Drawer header is slab PS/□/5
Optional Edges not available Shown above:

Available in these wood types:

Face Frame Flush Inset
Drawer Header Standard slab



FAIRFIELD

Available in these wood types: $A11 \mid \triangle A11 \mid C11 \mid L11$ $M11 \mid Q11$ Drawer header is slab

□/5
Optional Edges not available
Shown above:

Face Frame Flush Inset
Drawer Header Standard slab



KNIGHTENGALE

Available in these wood types:
A11 | △A11 | C11 | L11
M11 | Q11
Drawer header is slab

□/5
Optional Edges not available
Shown above:

Face Frame Beaded Inset
Drawer Header Standard slab



LACROSSE

Available in these wood types: A11 | △A11 | C11 | L11 M11 | Q11 Drawer header is slab

□/5
Optional Edges not available
Shown above:

Face Frame Flush Inset
Drawer Header Standard slab



LAGRANGE

Available in these wood types:
A11 | \(\triangle A11 \) | C11 | L11
M11 | Q11

Prover header is also

Drawer header is slab $\square / 5$

Optional Edges not available Shown above:

Face Frame Beaded Inset Drawer Header Standard slab



MESQUITE

Shown above:

Available in these wood types: A11 | \triangle A11 | C11 | L11 M11 | Q11 Drawer header is slab PR/ \square /5 Optional Edges not available

Face Frame Flush Inset
Drawer Header Standard slab



MONTGOMERY

KINGSTON

M11 | Q11

Shown above:

PR/□/5

Available in these wood types: A11 | △A11 | C11 | L11

Optional Edges not available

Drawer Header Standard slab

Drawer header is slab

Face Frame Flush Inset

Available in these wood types:
A11 | \(\text{A11} \) | C11 | L11
M11 | Q11
Drawer header is slab
PR(\(\text{J} \)')
Optional Edges not available
Shown above:
Face Frame Flush Inset

Drawer Header Standard slab



ROCA

Available in these wood types: A11 | △A11 | C11 | L11 M11 | Q11 Drawer header is slab

□/5
Optional Edges not available
Shown above:

Face Frame Beaded Inset Drawer Header Standard slab



ROCK DALE

Available in these wood types:
A11 | \(\triangle A11 \) | C11 | L11
M11 | Q11
Drawer header is slab
PR/\(\sqrt{5} \)

Optional Edges not available Shown above:

Face Frame Flush Inset
Drawer Header Standard slab



WINTER SPRINGS

Available in these wood types:
A11 | △A11 | C11 | L11
M11 | Q11
Drawer header is slab

□/5
Optional Edges not available
Shown above:

Face Frame Beaded Inset Drawer Header Standard slab

INSET DOOR STYLES



DELHI

Available in these wood types: A11 | △A11 | C11 | L11 M11 | Q11

Drawer header is slab

Optional Edges not available Shown above:

Face Frame Beaded Inset Drawer Header Standard slab



LASALLE

Available in these wood types: A11 | △A11 | C11 | L11 M11 | Q11

Drawer header is slab PR/□/5

Optional Edges not available Shown above: Face Frame Flush Inset

Drawer Header Standard slab



WOODLAND

Available in these wood types: A11 | △A11 | C11 | L11 M11 | Q11 Drawer header is slab PR/□/5

Optional Edges not available Shown above:

Face Frame Flush Inset Drawer Header Standard slab



GENEVA

Available in these wood types: A11 | △A11 | C11 | L11 M11 | Q11

Drawer header is slab

Optional Edges not available Shown above:

Face Frame Beaded Inset Drawer Header Standard slab



MACKENNA

Available in these wood types: A11 | △A11 | C11 | L11 M11 | Q11

Drawer header is slab **1**/5

Optional Edges not available Shown above:

Face Frame Beaded Inset Drawer Header Standard slab



Available in these wood types: A12 | △A12 | C12 | L12 M12 | Q12 Drawer header is slab

□/5 Optional Edges not available Shown above:

Face Frame Flush Inset Drawer Header Standard slab



a bead.



FLUSH INSET FACE FRAME

Openings of face frame are square.





Concealed hinges with soft close are also available.

WOOD TYPES AND COLORS FOR **INSET CABINETRY**

A Alder

△A Rustic Alder

and Woodlawn inset door styles.

Antiquity shown on page 25, 41 Homestead shown on page 42, 56 Stains and glazes palette shown on page 62

Chateaux shown on page 35, 57 Stains and glazes palette shown on page 62

Stains and glazes palette shown on page 62

M Maple

Amaretto shown on page 39 Bordeaux shown on page 38 Licorice shown on page 38

Linen shown on page 17

Oatmeal shown on page 19

Stains and glazes palette shown on page 62 Tinted Varnish and glazes palette shown on page 63

Villa shown on pages 16, 38, 50

Q Quarter Sawn Oak

Licorice shown on page 38 Stains and glazes palette shown on page 62 Tinted Varnish and glazes palette shown on

page 63

FOR MORE INFORMATION

Ask your dealer for Fieldstone Cabinetry's Inset Cabinetry brochure.

OPTIONS

PR Rolled Profiled Drawer Header illustrated at right PS Scooped Profiled Drawer Header illustrated at

Five-Piece Drawer Header illustrated above right

☐ Furniture Pegs illustrated on page 101

ARTISAN EFFECTS

Inset doors can be distressed.

Cottage Distressing illustrated on pages 68-69 Light Chain Distressing illustrated on page 66 Old World Distressing illustrated on pages 70-71 Spattering illustrated on page 66





Hudson door style with single furniture pegs



Hudson door style with double furniture pegs


FURNITURE PEGS

This option gives rustic character to doors and drawers. A $\%_{16}$ " square wooden peg is driven into a %" diameter drill hole. The gaps between the peg and the hole are visible and are not filled. Single and double pegs (illustrated above) are available.

Look for this symbol \square under doors pictured on pages 86–94, 98–99.



 $Hudson\ door\ style\ without\ furniture\ pegs$





AVONSDALE optional five-piece drawer header



BAINBRIDGE optional five-piece drawer header



BRISTOL optional five-piece drawer header



BUENA VISTA optional five-piece drawer header



CHARLESTON optional five-piece drawer header

DECORATIVE STORAGE FOR DRAWERS

Shown above with clear glass insert. Insert choices are shown on pages 106-107.



This kitchen was created with optional five-piece drawer headers. The designer specified the Harbor door style in Maple finished in White with Chocolate glaze.



HAMPTON optional five-piece drawer header



HANOVER optional five-piece drawer header



HARBOR optional five-piece drawer header



HARTFORD optional five-piece drawer header



HERITAGE optional five-piece drawer header



MANCHESTER optional five-piece drawer header



MANTECA optional five-piece drawer header



MILAN optional five-piece drawer header



MONTE CARLO optional five-piece drawer header



MONTEREY optional five-piece drawer header



ROCKINGHAM optional five-piece drawer header



optional five-piece drawer header



optional five-piece drawer header



STANTON optional five-piece drawer header



STRATFORD optional five-piece drawer header

DRAWER OPTIONS



COMMERCE optional five-piece drawer header



CORAL HILLS optional five-piece drawer header



FARMINGTON optional five-piece drawer header



FULLVILLE optional five-piece drawer header

FIVE-PIECE DRAWER HEADER

A five-piece drawer header is standard on select door styles. A door's standard drawer header is listed under each door on pages 74–82. Look for the words "Drawer header is five-piece."

A five-piece drawer header is also an option on many door styles. Those door styles are shown here.

Look for this symbol "5" under doors pictured on pages 86–94.





HOLLISTER optional five-piece drawer header



optional five-piece drawer header



LAMESA optional five-piece drawer header



MADISON optional five-piece drawer header

REGENT PROFILE

The Regent Profile has three graduated steps ascending to the center of the drawer header front, adding dimension and detailing for minimal cost.

Look for this symbol R under doors pictured on pages 86–94.



OTHELLO optional five-piece drawer header



OXFORD optional five-piece drawer header



PORTLAND optional five-piece drawer header



RIDGEWAY optional five-piece drawer header

PROFILED DRAWER HEADER

Select doors can receive a Profiled drawer header. Compared to a standard slab drawer header, a drawer header with a Scooped Profiled edge or a Rolled Profiled edge has a more distinct and decorative look. Depending on which profile best complements the door style, the profile we add will be "Scooped" or "Rolled".

Look for the symbol PS or PR under doors pictured on pages 86–94.



WATERWAY optional five-piece drawer header



WAYBURG optional five-piece drawer header

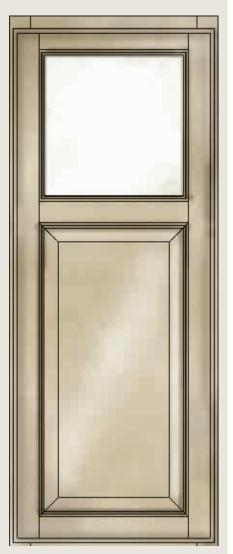


WESTBURG optional five-piece drawer header




XANDRA optional five-piece drawer header






THORNTON ACCENT





DOOR OPTIONS



CROSSING

insert for TWIN PANEL DOORS Lamesa, Manchester, Portland

MANOR

DRAWER & DOOR INSERTS




OIL RUBBED BRONZE FRAME DOOR WITH SATIN **GLASS INSERT**





FAUX LOOK INSERTS





FAUX METAL INSERTS







RESIN INSERTS







Brushed Bronze finish

Ragged Copper finish

Brushed Pewter finish





Copper Stratos finish



Metallic Perforated

Wisp Silver

DRAWER & DOOR INSERTS


LEADED GLASS INSERTS ETCHED GLASS INSERTS Radius* Mullion* Craftsman* Lace* Prairie* Grapevine Unity* Lattice* Classic* Heirloom*

PATTERNED GLASS INSERTS

Diamonds*

Mission*

Arts & Crafts*



Garden*

TINTED GLASS INSERTS



TEMPERED GLASS INSERTS



BASIC GLASS

* Leaded glass is available only as shown. Patterns are shown with lead

caming. Brass caming is available on some patterns.





ALDER Shown here in Natural.



ALDER Shown here in Natural.



MAPLE Shown here in Natural.



Shown here in White with Chocolate glaze.



CHERRY Shown here in Natural.



CHERRY Shown here in Natural.



OAK Shown here in Natural.



Shown here in White with Chocolate glaze.



HICKORY Shown here in Natural.



HICKORY Shown here in Natural.



OAK Shown here in Natural.

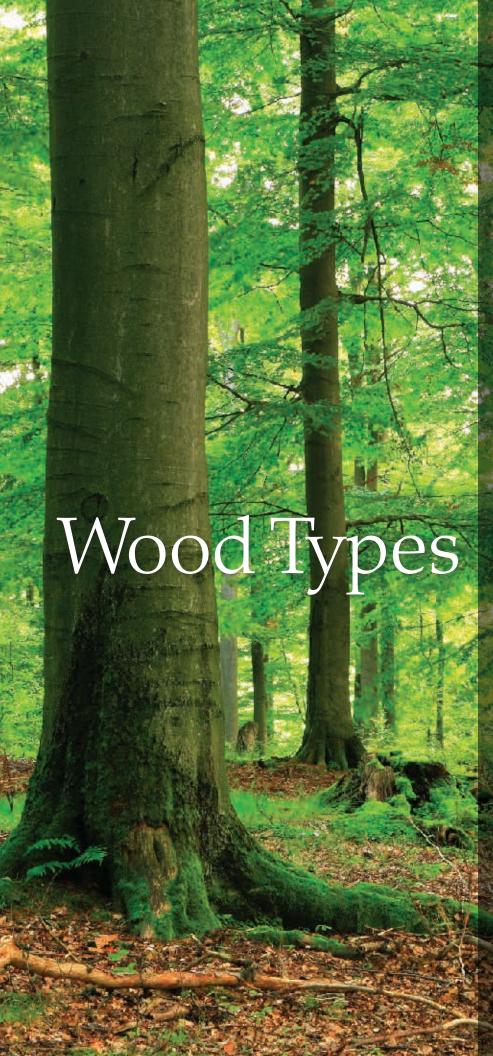


QUARTER SAWN OAK Shown here in White with Chocolate glaze.



LYPTUS Shown here in Toffee.





ALDER IS A SOFTER WOOD WITH A FINE STRAIGHT GRAIN AND EVEN TEXTURE. Color is light brown with yellow or reddish tinge, with little difference between heartwood and sapwood. Alder does not evolve in color or darken when exposed to light or heat as other woods do, and takes stains and finishes well. More than some of the other woods, care must be taken to avoid damage due to its softer nature. Some small tight knots can be found with standard Alder.

CHERRY DISPLAYS A DISTINCTIVE GRAIN PATTERN AND WARM COLOR. The color ranges from nearly white to dark reddish brown. Dark pockets, pin knots, and random streaks are common. More than most woods, Cherry will darken when exposed to light, especially in light stains. The more sun Cherry receives, the faster it will darken. This will be most evident in new wood and will slow as it ages.

HICKORY IS A HEAVY, STRONG WOOD. It is known for flowing, vibrant grain patterns and dramatic color variations. Hickory can also exhibit random pecks, burls, and mineral streaks. Hickory's color ranges across a wide spectrum, from nearly white to dark brown.

RUSTIC ALDER, RUSTIC CHERRY AND RUSTIC
HICKORY REFERS TO THE RUSTIC VERSIONS OF THESE WOOD
TYPES. It is characterized by knots, burls and mineral streaks
found on center panels, stiles and rails of the door, and on
the drawer headers, which could impact hardware placement.
Knots will be sound and will be closed, but certain angles
could show light through the knots. Glazing rustic wood
types will enhance these unique characteristics.

△ THIS SYMBOL IS SHOWN UNDER DOORS ON PAGES 86–94 AND ON PAGES 98–99 TO INDICATE THEY ARE AVAILABLE IN RUSTIC.

LYPTUS IS A HARD, FINE-GRAIN HARDWOOD WITH A RICH, WARM TONE. Lyptus comes from fast-growing eucalyptus trees that are ready to be harvested within 14 to 16 years of planting. These trees are grown on non-tropical, certified plantations. Color variations can be extreme, but they are minimized when you choose a darker stain. More than most woods, Lyptus mellows and darkens with exposure to light. When Lyptus is stained in a dark color, it looks very much like mahogany.

MAPLE IS A VERSATILE HARDWOOD WITH A FINE, SMOOTH GRAIN. It varies in color from nearly white to a slightly reddish brown. Mineral or sugar streaks occur naturally in Maple and can vary from piece to piece. Variations will be more noticeable in lighter stains.

OAK IS A STRONG WOOD WITH A LONG LINEAR GRAIN, OFTEN DISPLAYING TINY RAYS. You may notice small pinholes and tight knots. Color will range from golden blonde to deeper reddish tones. This cut of Oak is known as flat sawn. **QUARTER SAWN OAK** is milled at an angle of 60 to 90 degrees from the grain, allowing rays and flecks to become visible, giving the wood a unique, often vintage, character and dimension.

WALNUT IS A STRONG, STABLE AMERICAN HARDWOOD known for wide color variation. It ranges in color from creamy white to a medium purplish brown. Walnut cabinetry will have both flowing grain and straight grain. This combination is a treasured characteristic of Walnut, and is showcased when Walnut is finished in Natural. However, Walnut takes all available stains well. Walnut is a favorite choice for furniture and furniture grade cabinetry, such as Fieldstone Cabinetry.

FIELDSTONE CABINETRY IS ENVIRONMENTALLY RESPONSIBLE.



Fieldstone Cabinetry is CARB II compliant and ESP certified.

Kitchen Cabinet Manufacturers Association Environmental Stewardship Program

All products impact the environment. For ESP program criteria, visit kcma.org.

Fieldstone Cabinetry is a certified brand in the Kitchen Cabinet Manufacturers Association (KCMA) Environmental Stewardship Program. The program recognizes companies that demonstrate an ongoing commitment to sustainability including the use of environmentally responsible materials in cabinet products and minimized environmental impacts realized through recycling wastes and using low emission coatings. By achieving this certification, Fieldstone Cabinetry is going beyond minimum requirements and demonstrates leadership in growing a sustainable company.





OVERLAY AND INSET DOOR STYLES



Overlay Cabinetry has doors that "lay over" the top of the Cabinet's face frame. There are two styles of overlay doors: Modern and Traditional. A Modern door style shows less of the cabinet's face frame than a Traditional door style. A Traditional door style shows the most of the cabinet's face frame. See images on pages 86–87.

Inset Cabinetry has doors that are precisely "set into" the Cabinet's face frame. We manufacture inset cabinetry with tight reveals and take great care to create square, true cabinets. When adding inset cabinetry to your home, consider:

- 1. Quality installation is a must. If cabinets are not installed properly, doors may appear warped even though they are not. Every homeowner should expect their walls and floors to have variations; a well-qualified installer can properly shim inset cabinetry so it does not become out of square.
- 2. Homeowners should be prepared to adjust their doors seasonally as temperatures change.
- 3. Wall and utility wall inset cabinets are 12" deep. The standard inside storage dimension is 10³/₄". Unless the cabinet is modified to a greater depth, the cabinet will not accommodate oversized plates or dinnerware.

COLORS & DISTRESSING

ARTISAN EFFECTS

ARTISAN EFFECTS							
Use this chart to review the characteristics that are included in the distressing package that you selected.	Cottage with light chain distressing	Cottage without light chain distressing	Old World Distressing				
Brush stroke (as seen in Villa)							
Chiseling (as seen in Homestead)							
Dips			•				
Knife cuts			•				
Light chain distressing	•		•				
Padding (as seen in Chateaux)							
Rasping		_	•				
Rounded corners	•	•	•				
Rub through on flat surfaces							
5							
Spattering							
Spattering Speckling (with Latté glaze, as seen in Linen)							
Spattering			•				

CUSTOM COLORS

Talk to your Fieldstone Cabinetry dealer about the additional costs and delivery times for a custom color.

	CUSTOM COLORS			
Use this chart to review the characteristics you can add to your custom color.	Custom Stain	Custom Stain with Glaze	Custom Tinted Varnish	Custom Tinted Varnish with Glaze
Artisan Effects				
Cottage with light chain distressing	•	•	•	•
Cottage without light chain distressing		•	•	•
Old World Distressing		•	•	•
Distressing techniques				
Brush stroke (as seen in Villa)		_	•	•
Chiseling (as seen in Homestead) Dips	•	•	•	•
Knife cuts				
Light chain distressing				
Padding (as seen in Chateaux)	•	•		
Rasping	•			•
Rounded corners	•	•	•	•
Rub through on flat surfaces	•	•	•	•
Spattering	•	•	•	•
Speckling (with Latté glaze, as seen in Linen)			•	•
Speckling (with dark brown, as seen in Chateaux)	•	•		
Worm holes	•	•	•	•
Worn edges on center panel	•	•	•	•

SPECIALTY COLORS

	SPECIALTY COLORS								
Use this chart to review the characteristics that are included with the color you selected.	Amaretto	Antiquity	Bordeaux	Chateaux	Homestead	Licorice	Linen	Oatmeal	Villa
Brush stroke									•
Chiseling Dips					•				
Knife cuts				•	•				
Light chain distressing	•		•	•	•	•		•	
Padding				•					
Rasping				•	•				
Rounded corners	•		•	•	•	•	•	•	
Rub through on flat surfaces	•		•						
Spattering									
Speckling				•			•		
Worm holes				•					
Abundant Worm holes					•				
Worn edges on center panel	•		•	•	•	•	•	•	

Specialty Colors have characteristics that cannot be captured on a color chip, so color chips are not available in Amaretto, Antiquity, Bordeaux, Chateaux, Homestead, Licorice, Linen, Oatmeal and Villa. Request a door sample to view these unique, beautiful colors.

Specialty Colors are cabinetry finishes that take your room to a whole new level.
Artistic effects are added to popular colors to add character and in some cases, a vintage feel.



STAIN

A stain is a basic yet substantial finish that adds color to wood while revealing the beauty of the grain. The wood type affects the color of the stain, so the same stain will look different on each wood type. In some cases, the difference is dramatic. For the richest, most consistent color coverage, we apply the stain and then hand rub it into the wood. There are no machine shortcuts: elbow grease is the only way to coax the luster from stained wood.

TINTED VARNISH

The best way to describe Tinted Varnish is to say it gives cabinetry a paint-like finish. However, our Tinted Varnish is much more durable than paint. Throughout the country, this type of finish is also called "enamel" or "opaque". Tinted Varnish is available on Maple, Oak and Quarter Sawn Oak cabinetry, and each wood yields a different look. The grain of Maple wood is concealed by Tinted Varnish and the grain of Oak and Quarter Sawn Oak shows through Tinted Varnish.

GLAZE

Fieldstone Cabinetry has five glaze colors: Bronze, Chocolate, Ebony, Latté and Nickel. Glazes are available to layer over both stains and Tinted Varnishes. We apply the glaze by hand and then wipe it off by hand. When our craftsman wipes off the glaze, he or she can best use the glaze to define the details in that particular kitchen. The profiles on a door and drawer, and other details on cabinetry, such as corbels, rosettes or shells, are stunning when glazed. We glaze every part of your cabinetry by hand—doors, drawers, moulding and panels.

OPTIONS FOR STANDARD PALETTE COLORS

The standard palettes for Stain and Tinted Varnish are shown on pages 62-63.

Is your color a Stain? □ Do you want to add spattering? □ Do you want to add light chain distressing? Is your color a Stain with Glaze? □ Do you want to add spattering? □ Do you want to add light chain distressing? Is your color a Stain with Glaze and Cottage Distressing? □ Do you want to add spattering? □ Do you want to add spattering? □ Do you want to add light chain distressing? Is your color a Tinted Varnish? □ Do you want to add light chain distressing?

Is your color a Tinted Varnish with Glaze?

☐ Do you want to add light chain distressing?

Is your color a Tinted Varnish with Glaze and Cottage Distressing?

☐ Do you want to add light chain distressing?

600 East 48th Street North • Sioux Falls, SD 57104 www.fieldstonecabinetry.com © 2018 Fieldstone Cabinetry

DESIGN CREDITS

PAGE 55 This bath was designed by Jeff Ptacek, CKD, a designer on staff at Fieldstone Cabinetry.

PAGE 102 This kitchen was designed by Jeff Ptacek, CKD, a designer on staff at Fieldstone Cabinetry.

CONNECT WITH FIELDSTONE CABINETRY

- f www.facebook.com/fieldstonecabinetry
- **Q+** https://plus.google.com/+FieldstoneCabinetry/
- ? Send questions to inquirefs@fieldstonecabinetry.com
- www.pinterest.com/lovefieldstone/
- www.twitter.com/FieldstoneC
- www.houzz.com/pro/fieldstonecabinet/fieldstone-cabinetry
- www.youtube.com/user/CabinetryFieldstone
- At www.fieldstonecabinetry.com, sign up for our newsletter highlighting trends, new products, and before-and-after transformations.



Fieldstone Cabinetry is a Norcraft Companies brand. Norcraft Companies is part of the MasterBrand Cabinets Family.



American Craftsmanship Manufactured in Sioux Falls, South Dakota from domestic and global components.



Fieldstone Cabinetry is CARB II compliant and ESP certified.

Kitchen Cabinet Manufacturers Association Environmental Stewardship Program

All products impact the environment.

For ESP program criteria, visit kcma.org.

This brochure is item #3335 and is called the "Doors and Finishes" brochure. This brochure was printed in April 2018.

Dealers, this brochure includes these recent product introductions: Breeze, Capri, Frost, Homestead Fog, Portabella, Sage and Tarragon finishes; Xandra and Xerus door styles; and the Walnut wood type.

Accuracy of all reprinted color is subject to printing limitations. Please bear in mind that variation is inherent in wood, and actual finishes may differ substantially from what you see here. As we continually seek to improve materials and production methods, Fieldstone Cabinetry reserves the right to change specifications, offerings or designs without notice.

