







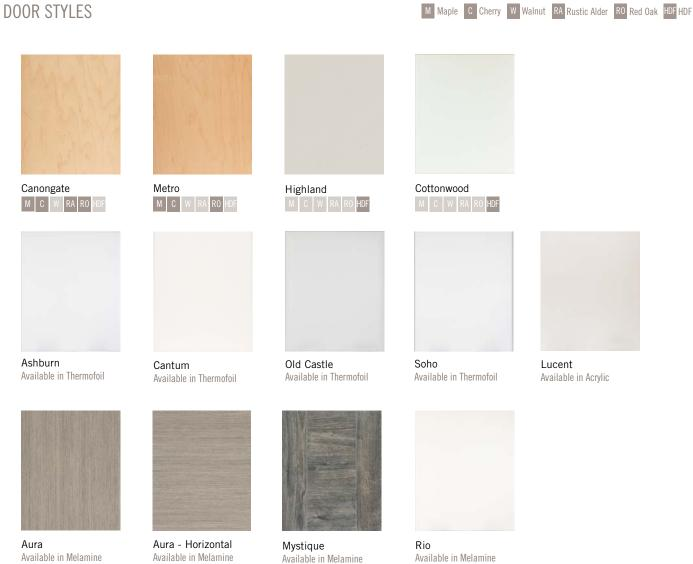






# **DOOR STYLES**

### **SLAB** DOOR STYLES



#### **METAL DOOR STYLES**



Aluminum Anodized Natural Available in Thermofoil



Aluminum Brushed Stainless Available in Steel



Foil Wrapped Thermofoil Available in Steel

#### **RECESSED** DOOR STYLES











Muirfield M C W RA RO HDF



Richmond M C W RA RO HDF



Valleyview Available in Thermofoil



Auburn M C W RA RO HDF



Glendale M C W RA RO HDF



Oxfordshire M C W RA RO HDF



Saddlebrook M C W RA RO HDF



Chestermere M C W RA RO HDF



Hilton M C W RA RO HDF



Pioneer M C W RA RO HDF



Sussex M C W RA RO HDF



Deerhurst M C W RA RO HDF



Ironshore M C W RA RO HDF



Queenstown M C W RA RO HDF



Valhalla M C W RA RO HDF



Elmhurst M C W RA RO HDF



Kingswood M C W RA RO HDF



Redan M C W RA RO HDF



Windance M C W RA RO HDF



Mitchell Available in Thermofoil

# **DOOR STYLES**

### RAISED DOOR STYLES



Collingwood

M C W RA RO HDF



Legacy



Belview Available in Thermofoil



M Maple C Cherry W Walnut RA Rustic Alder RO Red Oak HDF HDF



Jasper Available in Thermofoil



Mountainview Available in Thermofoil



Windsor Available in Thermofoil



**SHAKER** DOOR STYLES



Canyon

M C W RA RO HDF



Dayton
M C W RA RO HDF



Harbour
M C W RA RO HDF



St. Charles

M C W RA RO HDF



Yorkshire

M C W RA RO HDF

#### **FURNITURE LIKE DOOR STYLES**



Bridgemill

M C W RA RO HDF



Monacco

M C W RA RO HDF



Shadowood


M C W RA RO HDF




Scotswood

M C W RA RO HDF


### Maple painted finishes



# Maple standard finishes



# Cherry standard finishes



# Walnut standard finishes







Natural

Wheat

#### Rustic Alder standard finishes



### Oak painted finishes



### Oak standard finishes



### Melamine



### Thermofoil



# Acrylic



### High Density Fiberboard (HDF)



We create our Brush Stroke finish by hand.

First, choose a base color from the brush stroke palette.

We apply the base color, glaze the color, then handcraft a subtle pattern that mimics wood graining. Each cabinet in your design will have slight variations. This variation is what makes this finish so unique, and your kitchen anything but cookie cutter. Rest assured, this is a durable and long lasting color that is finished with an industrial topcoat.

#### Maple brush stroke



#### HDF brush stroke



#### We make custom colors.

Did you find a "have-to-have-it" color? Let us know

In addition to our extensive palette of standard colors, we can create cabinetry in a custom color. More than 10,000 colors are available in our custom library. And if it's not in the library, we are confident we can take your desired hue and create cabinetry in that color. All we need is a paint swatch, paint name or paint code. Talk to your Vista Cabinetry dealer about cabinetry in a custom color. We want your kitchen and bath to be exactly what you want.

### CABINETRY CONSTRUCTION DETAILS

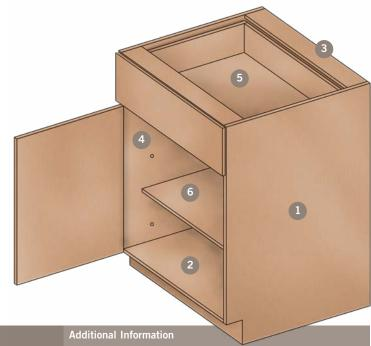
### Why choose frameless?

Canalyustian Charifications

As you page through this Door Style Guide, you'll see that we offer all the door styles, material and cabinet colors you need to create a beautiful kitchen and bath that reflects your style and personality. Did you also know, when you choose Vista Cabinetry, you are choosing a cabinet style (called full access frameless) that has more usable space? Compared to traditional framed cabinetry, frameless cabinetry has 15% more storage space.

You can rest assured that your kitchen and bath will be as functional as they are beautiful. Compared to framed cabinetry, frameless cabinetry offers:

- Wider drawers, giving you more room for your kitchen gadgets and beauty products.
- Easier access, because on cabinets up to 36" wide, no center stile is necessary.
- Easier cleaning, because the cabinets have fewer inside corners.



Construction Specifications		Additional Information
1 End panels (sides)	%" melamine with edge tape	
option	Melamine finished ends	White interior only
option	Veneer finished ends	
option	Matching melamine finished ends	White Interior only
2 Tops & Bottoms	%" melamine	
option	%" plywood	
3 Back Panel for Wall and Base	1½" hardboard	
Back panel for Hanging Vanity	%" captured back	
4 Interior and Drawer Box	White interior and single wall steel drawer	
option	White interior and double wall steel drawer	Includes integrated soft close hinges on doors
option	White interior and wood dovetail drawer box	Includes integrated soft close hinges on doors
option	Natural interior and single wall steel drawer	
option	Natural interior and double wall steel drawer	Includes integrated soft close hinges on doors
option	Natural interior and wood dovetail drawer box	Includes integrated soft close hinges on doors
option	Plywood interior and double wall steel drawer	Includes integrated soft close hinges on doors
option	Plywood interior and wood dovetail drawer box	Includes integrated soft close hinges on doors
5 Drawers, Hinges & Slide Out Trays	5/8" single wall steel	Concealed 6-way adjustable hinges, 55lb load capacity
option	5/8" double wall steel	Soft close hinges, full extension glides, 55lb load capacity
option	5/8" solid birch with dovetail joints	Soft close hinges, full extension glides, 100lb load capacity
6 Shelves	5%" melamine with edge tape	

NOTE: Upgrade cabinet to all plywood construction. This option receives 5%" plywood end panels, tops, bottoms, back, and shelves. And choice of double wall steel or wood dovetail drawers.

COVER: RIO \* MELAMINE SMOKE



#### Vista Cabinetry

950 Blue Gentian Rd., Suite 200, Eagan, MN 55121 866.802.7892











